Disorder and magnetic field induced Bose-metal state in two-dimensional $Ta_x(SiO_2)_{1-x}$ granular films

Zhi-Hao He,
¹ Hua-Yao Tu,² Kuang-Hong Gao,¹ Guo-Lin Yu,² and Zhi-Qing
Li¹, *

¹ Tianjin Key Laboratory of Low Dimensional Materials Physics and Preparing Technology,

Department of Physics, Tianjin University, Tianjin 300354, China

²National Laboratory for Infrared Physics, Shanghai Institute of Technical Physics,

Chinese Academy of Science, Shanghai 200083, China

(Dated: September 9, 2020)

The origin of the intermediate anomalous metallic state in two-dimensional superconductor materials remains enigmatic. In the present paper, we observe such a state in a series of ~ 9.0 nm thick $Ta_x(SiO_2)_{1-x}$ (x being the volume fraction of Ta) nanogranular films. At zero field, the $x \gtrsim 0.75$ films undergo a Berezinskii-Kosterlitz-Thouless transition as transform from normal to superconducing states upon cooling. For the $x \leq 0.71$ films, the resistance increases with decreasing temperature from 2 K down to 40 mK. A normal state to anomalous metallic state transition is observed in the x $\simeq 0.73$ film, i.e., near the transition temperature, the resistance of the film decreases sharply upon cooling as if the system would cross over to superconducting state, but then saturates to a value far less than that in normal state. When a small magnetic field perpendicular to the film plane is applied, the anomalous metallic state occurs in the $x\gtrsim 0.75$ films. It is found that both disorder and magnetic field can induce the transition from superconductor to anomalous metal and their influences on the transition are similar. For the the magnetic field induced case, we find the sheet resistance $R_{\Box}(T,H)$ (T and H being the temperature and the magnitude of magnetic field) data near the crossover from the anomalous metal to superconductor and in the vicinity of the anomalous metal to insulator transition, respectively, obey unique scaling laws deduced from the Bose-metal model. Our results strongly suggest that the anomalous metallic state in the $Ta_x(SiO_2)_{1-x}$ granular films is bosonic and dynamical gauge field fluctuation resulting from superconducting quantum fluctuations plays a key role in its formation.

I. INTRODUCTION

Recently, the anomalous metallic state in twodimensional (2D) superconductors has attracted great attention [1-20]. The main characteristic of the anomalous metal state is that when the sample is cooled down to a certain temperature, the resistance will drop dramatically as if the system were approaching a superconducting ground state, but then saturates to a value that can be orders of magnitude smaller than that of normal state with further decreasing temperature. The anomalous metallic state has been observed in disordered 2D superconductor films [1-6], mechanical exfoliated crystalline 2D superconductors [9–11], the electric-doublelayer transistor [7, 8], and Josephson junction array [14– 16], and can be tuned by disorder, magnetic field, and gate voltage. Several theoretical frameworks, including Bose-metal model [21–24], vortex tunneling model [25], binary composite structure model with superconducting grains embedded in a normal-metal film [20, 26, 27], and new two-fluid model [28], have been proposed to disclose the nature of the intermediate metallic state. However, its origin is still intensely debate. In the Bose-metal and vortex tunneling models, the systems are both assumed to be composed of superconducting grains and insulating matrix. Thus the superconductor-insulator granular composites are important model system for studying the

anomalous metallic state. In fact, the disorder driven anomalous metallic state has appeared in the earlier literatures of 2D granular superconductors and the did not received much attention at that time [29, 30]. Thus it is necessary to explore the nature of the anomalous metallic state in superconductor-insulator granular system.

In this paper, we systematically investigate the lowtemperature electrical transport properties of a series of $Ta_x(SiO_2)_{1-x}$ (with x being the volume fraction of Ta) granular films with thickness ~9.0 nm. One reason for choosing Ta as the superconductor constitute is Ta possesses high resistance to oxidation at room temperature, another is the anomalous metallic state has been observed in ultrathin pure Ta films [3, 4]. It is found that the anomalous metallic state appears in the $Ta_x(SiO_2)_{1-x}$ films and can not only be tuned by disorder but also by magnetic field. The scaling relation in resistance with magnetic field and temperature can be described by the prediction of Bose-metal scenario.

II. EXPERIMENTAL METHOD

Our $\operatorname{Ta}_{x}(\operatorname{SiO}_{2})_{1-x}$ films were deposited on $\operatorname{Al}_{2}\operatorname{O}_{3}$ single crystal substrates by co-sputtering Ta and SiO_{2} targets in Ar atmosphere. Al₂O₃ single crystal possesses relative higher thermal conductivity, which is favorable for the thermal equilibrium between the film and sample holder in liquid helium temperatures for electrical transport measurement. The base pressure of the chamber

^{*} Corresponding author, e-mail: zhiqingli@tju.edu.cn




FIG. 1. Bright-field TEM images for $\text{Ta}_x(\text{SiO}_2)_{1-x}$ films with x values of (a) 0.45, (b) 0.66, (c) 0.75, and (d) 0.8. The insets in (a) and (c) are the grain-size distribution histograms for the $x \simeq 0.45$ and 0.75 films, respectively, and in (b) and (d) are the selected-area electron-diffraction patterns of the corresponding films.

is less than 8×10^{-5} Pa, and the deposition was carried out in an argon (99.999%) atmosphere of 0.5 Pa. During deposition, the substrate temperature was kept at 200 °C and the Ta volume fraction x was regulated by the sputtering powers applied in the two targets. The films were also simultaneously deposited on the polyimide (Kapton) and copper grids coated with ultrathin carbon films for composition and microstructure measurements. The narrow rectangle shape films (2 mm×10 mm), defined by mechanical masks, were used for transport measurement. To obtain good contact, four Ti/Au electrodes were deposited on the films. The distance between the two voltage Ti/Au electrodes is 2 mm.

The thickness of the films was controlled by depositing time and the exact thickness of the films was determined by the atomic force microscopy (AFM Multimode-8, Brucker). It is indicated that the thicknesses of the films are 9.0 ± 1.2 nm. The Ta volume fraction x in each film was obtained from energy-dispersive x-ray spectroscopy analysis (EDS; EDAX, model Apollo X). The microstructure of the films was characterized by transmission electron microscopy (TEM, Tecnai G2 F20). The resistance versus temperature and magnetic field was measured using standard four probe ac technology, in which a Keithley 6221 and a SR 830 lock-in amplifier were used as the ac current source and voltmeter, respectively. During measurements, the frequency of the current is set as 13.33 Hz and the applied bias varies from 50 to 100 nA for different films. For the isothermal currentvoltage curves measurement, the current was supplied

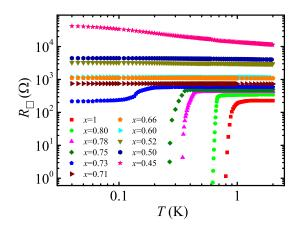


FIG. 2. Sheet resistance as a function of temperature from 2 down to 0.04 K for the $\text{Ta}_x(\text{SiO}_2)_{1-x}$ films $(0.45 \leq x \leq 1)$.

by the Keithley 6221 and the voltage was monitored by a Keithley 2182A. The low temperature and magnetic field environments were provided by dilution refrigerator (Triton 200, Oxford).

III. RESULTS AND DISCUSSIONS

Figure 1 shows the bright-field TEM images and selected area electron diffraction (SAED) patterns for films with $x \simeq 0.45$, 0.66, 0.75 and 0.80. The dark regions are Ta granules and the bright regions are SiO₂ insulating matrix. Thus these films reveal typical granular composite characteristics. The mean-size of Ta granules (d) for the $x \simeq 0.45$, 0.66, 0.75 and 0.80 films is ~1.8, ~3.6, ~5.1, and ~5.6 nm, respectively (see the insets in Figs. 1)(a) and 1(c). Only two dispersive diffraction rings present in the SAED patterns, indicating that both Ta grains and SiO₂ matrix are amorphous.

Figure 2 shows temperature T dependence of the sheet resistance R_{\Box} for films with 0.45 $\lesssim x \lesssim$ 0.80 from 2 K down to 40 mK. Clearly, the normal-state sheet resistance R_N decreases with increasing x at a certain temperature. For the $x \gtrsim 0.75$ films, the low-temperature sheet resistance changes little with decreasing temperature in the normal state, and then rapidly drops to zero below a transition temperature T_c with further decreasing temperature, where the superconducting transition temperature T_c is defined as the temperature at which the sheet resistance drops to $0.9R_N$. The value of T_c decreases with reducing x, and is listed in Table I. For the $x \simeq 0.73$ film, the sheet resistance drops from R_N to $\sim 0.41 R_N$ as the temperature decreases from 0.25 to $0.1 \,\mathrm{K}$, and then tends to be a constant with further decreasing temperature. Thus the the anomalous metallic state is achieved in the $Ta_x(SiO_2)_{1-x}$ granular films via tuning the volume fraction of Ta, i.e., tuning the disorder of the system. For the $0.50 \lesssim x \lesssim 0.71$ films, a very slow increase in R_{\Box} is visible upon cooling, e.g., the variation of R_{\Box} is less than

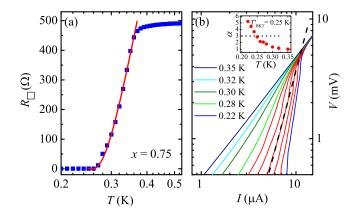


FIG. 3. (a) The sheet resistance R_{\Box} versus temperature T for the $x \simeq 0.75$ film. The solid curve is the least-squares fits to the Halperin-Nelson formula. (b) Voltage versus current (in double logarithmic scales) measured at constant temperature ranging from 0.22 to 0.35 K for zero magnetic field, the steps are 0.01 K from 0.22 to 0.28 K. Inset: α as a function of T. The dashed line represents the $\alpha = 3$ line.

10% when the films is cooled from 2 K down to 40 mK. For the $x \simeq 0.45$ film, the sheet resistance increases a factor of 4 in this temperature range, indicating the film has transformed into insulator. We will focus on the $x \gtrsim 0.73$ films in the following discussions.

A. Berezinskii-Kosterlitz-Thouless transition

A remarkable feature for 2D superconducting films, no matter homogeneous or inhomogeneous, is the occurrence of Berezinskii-Kosterlitz-Thouless (BKT) transition [31–34], which in turn becomes a criterion to judge whether a superconductor is 2D. The basic picture of the BKT transition is the existence of thermally excited vortices which are bound in vortex-antivortex pairs below the phase transition temperature $T_{\rm BKT}$ and dissociated above. In Fig. 3(a), we present R_{\Box} variation with T for the $x \simeq 0.75$ film from 0.5 down to 0.2 K. It is found that the temperature dependence of the sheet resistance in the superconducting transition region can be well described by the Halperin-Nelson formula [35] $R_{\Box} = R_0 \exp[-b(T/T_{\rm BKT} - 1)^{-1/2}]$, where R_0 is a prefactor, $b \sim 1$ is a constant, and $T_{\rm BKT}$ is the BKT transition temperature, which can be determined via extrapolating the linear part of $[d \ln R_{\Box}/dT]^{-2/3}$ versus T curve to $[d \ln R_{\Box}/dT]^{-2/3} = 0$. For the $x \simeq 0.75$ film, the value of $T_{\rm BKT}$ is ~0.25 K, and the solid curve in Fig. 3(a) is the least-squares fit to the Halperin-Nelson formula with $R_0 = 7215 \Omega$ and b = 0.92. On the other hand, in the BKT transition region the current dependence of voltage obeys $V \sim I^{\alpha(T)}$ law in small current limit, and the value of $\alpha(T)$ is $\alpha(T) = 3$ at T_{BKT} . These relations valid for both homogeneous and inhomogeneous (granular films or

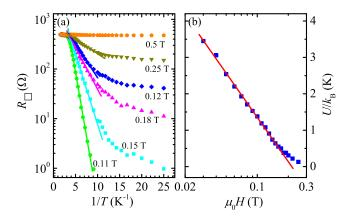


FIG. 4. (a) Logarithm of resistivity as a function of T^{-1} at different magnetic field for the $x \simeq 0.75$ films. The symbols are the experimental data and the straight solid lines are least-squares fits to $R_{\Box} = R_0(H) \exp(-U(H)/k_B T)$. (b) Activation energy $U(H)/k_B$, obtained from the slopes of the solid lines in Fig. 4(a), as a function magnetic field for the $x \simeq 0.75$ film. The solid line is the least-squares fit to Eq. (1).

proximity-coupled arrays) 2D superconductors [31–34]. Figure 3(b) shows the voltage versus current at some selected temperatures in double logarithmic scales for the $x \simeq 0.75$ film. Clearly, $\log V$ varies linearly with $\log I$ in small current limit, indicating the relation $V \sim I^{\alpha}$ is satisfied. The inset of Fig. 3(b) shows α as a function of T obtained via linear fitting of the $\log V - \log I$ data. Inspection of the figure indicates that $\alpha(T)$ decreases from ~5.2 to 1 as the film is heated from 0.22 to 0.35 K, and the BKT transition temperature is $T_{\rm BKT} \simeq 0.25 \,\rm K$, which is identical to that determined by the Halperin-Nelson formula within the experimental uncertainty. Similar phenomena have also been observed in the x > 0.75 films, and the transition temperature $T_{\rm BKT}$, together with the fitting parameters R_0 and b, is listed in Table I. The existence of BKT transition in the $x \gtrsim 0.75$ films suggests that these films are 2D with respect to superconductivity.

B. Anomalous metallic state

For the $x \gtrsim 0.75$ films, the superconductivity would gradually disappear once a moderate magnetic field perpendicular to the film plane was applied. Considering the temperature dependence behaviors of the R_{\Box} under magnetic field are similar for the $x \gtrsim 0.75$ films, we only present and discuss the results obtained in the $x \simeq 0.75$ film. Figure 4(a) shows the R_{\Box} (in logarithmic scale) as a function of 1/T at different magnetic fields, as indicated. The low-temperature state of the film remains superconductivity (zero resistance) at low field. When a moderate field with magnitude $H_{c0} \lesssim H \lesssim H_{c2}$ (H_{c2} is upper critical magnetic field, while H_{c0} is the critical magnetic field for superconductor to anomalous metal transition

TABLE I. Relevant parameters for the Ta_x(SiO₂)_{1-x} films with $x \gtrsim 0.73$. Here x is volume fraction of Tb, T_c is the superconducing transition temperature, $T_{\rm BKT}$ is the BKT transition temperature, R_0 and b are the parameters in Halperin-Nelson formula, U_0 and H_0 are the parameters in Eq. (1), $H_{c2}(0)$ is upper critical field at 0 K, d is the the mean-size of Ta granules, $\xi(0)$ is the Ginzburg-Landau coherence length at zero-temperature, and H_c is the critical field at which the isotherms of the R_{\Box} versus $\mu_0 H$ cross at a point.

	$R_{\Box}(2\mathrm{K})$	T_c	$T_{\rm BKT}$	d	R_0	b	U_0/k_B	H_0	$H_{c2}(0)$	$\xi(0)$	H_c
x	(Ω)	(K)	(K)	(nm)	(Ω)		(K)	(T)	(T)	(nm)	(T)
1.0	227	0.91	0.82	_	667	1.04	7.22	1.06	1.51	14.5	1.80
0.80	345	0.66	0.62	5.6	41534	1.18	3.67	0.69	0.96	18.2	1.22
0.78	434	0.39	0.34	5.3	4520	0.78	1.26	0.39	0.52	24.7	0.71
0.75	493	0.32	0.25	5.1	7215	0.92	1.75	0.22	0.45	26.6	0.65
0.73	585	—	—	4.7	_	—	_	_	0.11	53.8	

which will be defined later) is applied, the sheet resistance starts to drop rapidly with decreasing temperature near T_c , and then tends to saturate with further decreasing temperature. The saturation value increases with the enhancement of the field until the field reaches H_{c2} . The values of $\mu_0 H_{c2}$ (with μ_0 being the permeability of free space) for the $x \gtrsim 0.75$ film are summarized in Table I. The features of R_{\Box} suggest that an anomalous metallic ground state presents in these $x \gtrsim 0.75$ films when a moderate field is applied.

From Fig. 4(a), one can see that the $\log R_{\Box}$ (ln R_{\Box}) decreases linearly with increasing 1/T in the transition region near T_c . Thus $R_{\Box}(T)$ satisfies $R_{\Box} =$ $R_0(H) \exp(-U(H)/k_BT)$ in the transition region, where $R_0(H)$ is a prefactor, k_B is the Boltzmann constant, and U(H) is the activation energy under field H. This form of $R_{\Box}(T)$ means that the vortex-antivortex pairs are unbound with increasing temperature and the resistance in the transition region is governed by the motion of thermal activated individual vortices. Figure 4(b) shows the activation energy U(H) variation with H extracted from least-squares fits to the linear part of the $\log R_{\Box}$ versus 1/T data in Fig. 4(a). Clearly, the activation energy U(H) variation with H is consistent with the thermally assisted collective vortex-creep model in 2D system [36],

$$U(H) = U_0 \ln(H_0/H)$$
(1)

where U_0 is the vortex-antivortex binding energy and $H_0 \sim H_{c2}(0)$ is the field above which all the vortexantivortex pairs are almost broken down. The fitted values of U_0 and H_0 are listed in Table I. The value of $H_{c2}(0)$ can be estimated by linear extrapolating the low temperature $H_{c2}(T)$ data to 0 K. Thus the in-plane Ginzburg-Landau coherence length at zero temperature $\xi(0)$ is obtained via $\mu_0 H_{c2}(0) = \Phi_0/2\pi\xi^2(0)$ with Φ_0 being flux quantum. The values of $H_{c2}(0)$ and $\xi(0)$ are also summarized in Table I. Insepectation of Table I indicates the value of H_0 is less than the upper critical field $H_{c2}(0)$ for each film. Since the thermally assisted collective vortex-creep model is heuristic [36], the deviation is acceptable. The coherence length $\xi(0)$ is greater than the thickness t for each film, which confirms the 2D

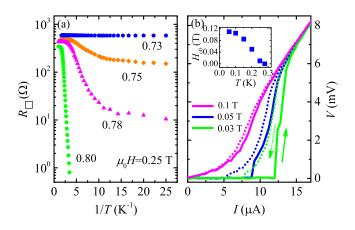


FIG. 5. (a) Logarithm of the sheet resistance as a function of T^{-1} from 1 down to 0.04 K at a field of 0.25 T for the $x\simeq 0.73$, 0.75, 0.78 and 0.80 films. (b) *I-V* curves for the $x\simeq 0.75$ film measured at different fields. Inset: H_{c0} as a function of temperature for the $x\simeq 0.75$ film.

superconductor characteristics of the films.

Figure 5(a) shows the R_{\Box} as a function of 1/T at 0.25 T for the $0.73 \lesssim x \lesssim 0.80$ films. The $x \ge 0.8$ films remain superconducting, while the $0.73 \leq x < 0.80$ films exhibit metallic behavior below $\sim 0.1 \,\mathrm{K}$. The immediate effect of decreasing x on the films is the enhancement of disorder. Thus the anomalous metallic state in $Ta_x(SiO_2)_{1-x}$ granular films can also be driven by disorder besides magnetic field. The reduction of x decreases the mean-size of Ta granules and increases the separation between Ta granules, thus increases the tunneling resistance, which results in the enhancement of the superconducting quantum phase fluctuations at low temperatures [37]. In addition, the T_c of superconducting particles with intermediate electron-phonon coupling strength (i.e., the T_c and superconducting energy gap $\Delta(0)$ of the bulk superconductor satisfies $2\Delta(0) \sim 3.5 k_B T_c$ decreases with decreasing particle size due to quantum size effect [38, 39]. The value of $2\Delta/k_BT_c$ of bulk Ta is ~3.5 [40], slightly less than that of Nb (~ 3.9) [39]. Thus the magnitude of

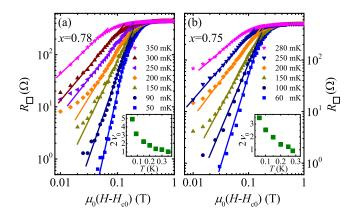


FIG. 6. Sheet resistance as a function of H- H_{c0} in double logarithmic scales at different temperatures for (a) $x \simeq 0.78$, and (b) $x \simeq 0.75$ films. The solid lines are least-squares fits to Eq. (2). Inset: The exponent $2\nu_0$ in Eq. (2) as a function of T for the corresponding films.

 $\Delta(0)$ (or T_c) of Ta particles will decrease with decreasing particle size (or x in granular films), which is just what we observe in the $Ta_x(SiO_2)_{1-x}$ granular films. For the $Ta_x(SiO_2)_{1-x}$ granular films with a certain fixed x, the numbers of grains of Ta with a certain size versus the grain size tends to follow a normal distribution (see insets in Fig. 1). Thus the values of $\Delta(0)$ for Ta grains also obey the normal distribution law, which could enhance the fluctuations of the superconductor order parameter. On the other hand, the external magnetic field not only reduces the superconductor energy gap but also destroy the coherence between the superconducting grains, which also increases the superconducting quantum phase fluctuation. Thus the quantum fluctuations of the superconductor order parameter plays a key role in the superconductor to anomalous metal transition.

Figure 5(b) shows the voltage V as a function of current I at 60 mK at different field for the $x \simeq 0.75$ film. In the larger current part, the I-V curve exhibits nonlinear behavior, and the curve measured in the increasing current process does not overlap with that in the decreasing process at a moderate field. As the field increases, the hysteresis in I-V curve gradually disappears. The minimum field at which the hysteresis disappears is defined as the critical field H_{c0} for superconductor to anomalous metal transition [3, 4, 9]. H_{c0} is temperature dependent and shown in the inset of Fig. 5(b). For the $x \simeq 0.75$ film, H_{c0} decreases from 0.11 to 0.04 T as T increases from 0.04 to 0.2 K. The hysteretic in I-V curves was also observed in homogeneous Ta film [3, 4], 2D crystalline NbSe₂ films [9] and granular Bi film [41] under a magnetic field. The characteristics of I-V curves in our films are similar to that in the Josephson junction in the underdamped region [43], which is consistent with the granular structure of our films.

C. The scaling relation for the resistance near the phase transitions

Das and Doniach have proposed a Bose-metal model to explain the anomalous metallic state in 2D superconductors [22, 23]. They investigated the quantum phase fluctuations in granular superconductors in the absence of disorder. In their picture, the anomalous metal phase is dominated by dynamical gauge field fluctuations which results from superconducting quantum fluctuations. Vortices and antivortices moving in a dynamically fluctuating gauge field tend to form a quantum liquid when gauge field fluctuations overcome the quantum zero point motion of the vortices. They argue that the ground state of the system are determined by three energy: the Josephson-coupling energy J, the onsite repulsion energy V_0 , and repulsion energy among the nearest neighbors V_1 $(V_0 \text{ and } V_1 \text{ are related to the inverse of the capacitance})$ matrix of the grains). When $V_0/J + 8V_1/J$ is less than \tilde{b}_0 ($\tilde{b}_0 \simeq 16.78$ in Ref. 22), the system is superconducting; when $V_0/J + 8V_1/J$ is greater than $\sim 16\sqrt{3V_1/J}$, the system is insulaing; and in the intermediate region, the system is in Bose-metal state. In the granular superconductor films, $J = (R_Q/2R_N)\Delta$ $(R_Q = h/4e^2$ with h being the Planck's constant and e the electron charge) decreases with decreasing x, and a crossover from superconducing to Bose-metal states would occur as V_0 and V_1 are of comparable order of magnitude. This is just what we see in the $x \simeq 0.73$ film at zero field.

When a small magnetic field is applied, the coherence of the superconducting region will be gradually suppressed and the coupling energy J will be reduced. The uncondensed bosons (vortex and antivortex) start to emerge at $H > H_{c0}$, which drives the system into the Bose-metal phase. Thus the superconductor to Bosemetal transition is associated with the unbinding of (quantum) dislocation-antidislocation (or vortex and antivortex) pairs and finite resistance is induced by the free dislocations (vortices). Near the superconductor to Bosemetal transition and on the metallic side, the resistance scales with [23]

$$R_{\Box} \sim (H - H_{c0})^{2\nu_0},$$
 (2)

where H_{c0} is the critical field for superconductor to Bosemetal transition and ν_0 is the scaling parameter. As the field increases further, quantum zero point motion of the vortices increases, and it gradually overtakes the dynamical gauge field fluctuations. When the field is greater than a critical value H_c , quantum zero point motion of the vortices dominates the vortex dynamics. The vortices form a superfluid phase and the film is insulating. Considering the insulator to Bose-metal transition is a phase transition from a vortex superfluid to a gapless nonsuperfluid phase, Das and Doniach proposed a two parameter scaling relation for resistance across the transition [23]

$$R_{\Box} \left[\frac{T^{1/\nu z}}{\delta} \right]^{\nu(z+2)} = f(\delta/T^{1/\nu z}) \tag{3}$$

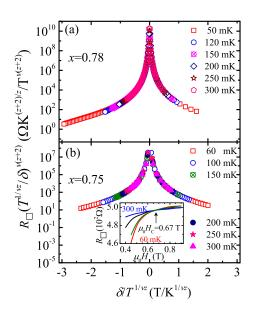


FIG. 7. (a) $R_{\Box}(T^{1/\nu z}/\delta)^{\nu(z+2)}$ as a function of $\delta/T^{1/\nu z}$ at different temperatures and fields near the anomalous metal to insulator transition for (a) $x \simeq 0.78$, and (b) $x \simeq 0.75$ films. Here νz is taken as 4/3 in both (a) and (b). The magnetic field data are taken from 0.4 to 0.9 T for both films at a certain fixed temperature. The inset in (b) is R_{\Box} versus $\mu_0 H$ measured at different temperatures (300, 200, 100, and 60 mK from up to down on the left side of the cross point) for the corresponding film.

where $\delta = \mu_0(H - H_c)$ with H_c being the critical field for metal-insulator transition, ν and z are scaling exponents. Similar to the scaling relation $R_{\Box} \sim F(\delta/T^{1/\nu z})$ near the superconductor to insulator transition in disordered 2D superconductors [43], Eq. (3) was derived basing a second order quantum phase transition. Near the transition there is a diverging correlation length $\xi \sim |\delta|^{-\nu}$ and a vanishing frequency characteristic frequency $\Omega \sim \xi^{-z}$. Das and Doniach compare the experimental data of MoGe films with Eq. (3) and find the data collapse onto two different branches with $\nu = 4/3$ and z = 1 for $H > H_c$ and $H < H_c$.

Figure 6 (a) and 6(b) show R_{\Box} as a function of $\mu_0(H-H_{c0})$ in double-logarithmic scales for the $x \simeq 0.78$ and 0.75 films, respectively. Clearly, $\log R_{\Box}$ varies linearly with $\log \mu_0(H - H_{c0})$ in the vicinity of H_{c0} , indicating the scaling relation in Eq. (2) is present in the films. The linear parts of the curves are least-squares fitted to Eq. (2), and the results are shown in Fig. 6 by solid lines. The insets in Fig. 6 present temperature dependence of the exponent $2\nu_0$. For the $x \simeq 0.78$ (0.75) film, the value of $2\nu_0$ gradually decreases from ~4.94 (3.48) to 1.05 (0.91) as the temperature increases from 0.04 K to higher temperature. $2\nu_0 \simeq 1$ in Eq. (2) means a rough linear field dependence of resistance, indicating unhindered flux flow gradually dominates the transport process in the films at higher temperatures.

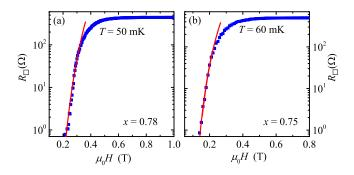


FIG. 8. R_{\Box} as a function of magnetic field for (a) $x \simeq 0.78$ film at 60 mK, and (b) $x \simeq 0.75$ film at 50 mK. The solid curves are the least-squares fits to Eq. (4).

When the field is much larger than $H_{c0}(T)$, the scaling law in Eq. (2) is not valid. According to the theoretical prediction of Bose-metal model, Eq. (3) should be satisfied in the vicinity of Bose-metal to insulator transition. Figure 7 shows $R_{\Box}(T^{1/\nu z}/\delta)^{\nu(z+2)}$ as a function of $\delta/T^{1/\nu z}$ near the transition with $\nu z = 4/3$. The inset of Fig. 7(b) presents R_{\Box} as a function of $\mu_0 H$ measured at different temperatures for the $x \simeq 0.75$ film. The isotherms of R_{\Box} versus curves cross at a critical magnetic field H_c , at which the critical sheet resistance R_{\Box}^c is ~495 $\Omega.$ The value of R_{\Box}^{c} decreases from ~495 to ~231 Ω as x increases from ~ 0.75 to 1, and the value of H_c for each film is listed in Table I. Figure 7 clearly indicates that the $R_{\Box}(H,T)$ data at $H < H_c$ and $H > H_c$ collapse onto two different branches. The value of z is set as 1 due to the long range Coulomb interaction between the Bosons in 2D system. We also compare our $R_{\Box}(H,T)$ data with the scaling relation $R_{\Box} \sim F(\delta/T^{1/\nu z})$ (see Supplemental Materials Fig.S1). The value of ν , determined by the method in Ref [44], is 1.30 for $x \simeq 0.78$ film and 1.22 for $x \simeq 0.75$ film. It is found that the formula works at high temperature regime, but fails to describe the lowtemperature $R_{\Box}(H,T)$ data near H_c . Thus the validation of both Eqs. (2) and (3) in $\operatorname{Ta}_{x}(\operatorname{SiO}_{2})_{1-x}$ ($x \gtrsim 0.75$) films strongly suggests the intermediate metallic state in this 2D granular composite is the Bose-metal phase.

D. Comparison with other models

Shimshoni et al ascribe the dissipation in 2D disordered superconductor to quantum tunneling of vortices through thin superconducting constrictions [25]. In this scenario, the system is treated as a percolation network coupling with a fermionic bath and the resistance in the anomalous metallic state is caused by the vortices tunneling across the narrow superconducting channel. Then the low-temperature resistance at a field H can be written as [7, 25]

$$R_{\Box} \sim \frac{h}{4e^2} \frac{\kappa}{1-\kappa} \tag{4}$$

with

$$\kappa \sim \exp\left[C\frac{h}{4e^2}\frac{1}{R_N}\left(\frac{H-H_{c2}}{H}\right)\right],$$

where C is a dimensionless constant of order unity, and R_N is the normal state resistance. It has been found the experimental data on amorphous MoGe films [1, 2] and ZrNCl [7] electric-double-layer transistor can be well described by Eq. (4). Figure 8 presents the low temperature isothermal R_{\Box} - $\mu_0 H$ curves for the $x \simeq 0.78$ and 0.75 films, as indicated. The solid curve are the best fit (using least-squares method) to Eq. (4), in which the adjust parameter C is 0.467 for the $x \simeq 0.78$ film and 0.326 for the $x \simeq 0.75$ film. Clearly, Eq. (4) can only describe the R_{\Box} - $\mu_0 H$ data at low field regime, e.g., $\mu_0 H \lesssim 0.30 \,\mathrm{T}$ for the $x \simeq 0.78$ film and $\mu_0 H \lesssim 0.20$ T for the $x \simeq 0.75$ film. The experimental R_{\Box} - $\mu_0 H$ data at relative larger field region deviates to the prediction of Eq. (4). This suggests that the $R_{\Box}(T)$ data in $\operatorname{Ta}_{x}(\operatorname{SiO}_{2})_{1-x}$ films cannot be fully explained by the quantum tunneling of vortex model.

To explain the field-induced intermediate metallic phase in amorphous superconducting film, Galitski *et al* introduce a two-fluid formulation consisting of fermionized field-induced vortices and electrically neutralized Bogoliubov quasiparticles (spinons) interacting via a long-ranged statistical interaction [28]. The "vortex metal" phase can be obtained in their theory, and the theory also predicates a large peak in low-temperature magnetoresistance. Form Fig. 8, one can see that the resistance increases monotonically with increasing magnetic field up to $H_{c2}(0)$ and no magnetoresistance peak appear over the whole magnetic field range. Thus the intermediate metallic phase in $\operatorname{Ta}_{x}(\operatorname{SiO}_{2})_{1-x}$ granular films cannot be explained by the "vortex metal" theory either.

IV. CONCLUSION

The low temperature transport properties of a series of 2D $Ta_x(SiO_2)_{1-x}$ granular films are systematically investigated. At zero field, the low temperature states of the films undergo transitions from superconductor to anomalous metal and then to insulator with decreasing x. BKT transition is observed in those films with superconducting ground state ($x \gtrsim 0.75$). When a small perpendicular magnetic field is applied, transition from superconducting to anomalous metallic states is induced in those $x \gtrsim 0.75$ films. It is found that the experimental $R_{\Box}(H,T)$ data near the transitions from superconducting to anomalous metallic states and anomalous metallic to insulating states are consistent with the theoretical scaling relations of the Bose-metal model, and cannot be described by the predictions of other related models. Our results suggest that the intermediate anomalous metallic state in the 2D granular films originates from strong dynamical gauge field fluctuations caused by the disorder and magnetic field.

ACKNOWLEDGMENTS

The authors are grateful to Professor J. J. Lin (National Chiao Tung University) for valuable discussion. This work is supported by the National Natural Science Foundation of China through Grant No. 11774253 (Z.Q.L.) and Grant No.11774367 (G.L.Y.).

- A. Yazdani and A. Kapitulnik, Superconducting-Insulating Transition in Two-Dimensional α-MoGe Thin Films, Phys. Rev. Lett. 74, 3037 (1995).
- [2] D. Ephron, A. Yazdani, A. Kapitulnik, and M. R. Beasley, Observation of Quantum Dissipation in the Vortex State of a Highly Disordered Superconducting Thin Film, Phys. Rev. Lett. **76**, 1529 (1996).
- [3] Y. Qin, C. L. Vicente, and J. Yoon, Magnetically Induced Metallic Phase in Superconducting Tantalum Films, Phys. Rev. B 73, 100505(R) (2006).
- [4] Y. Li, C. L. Vicente, and J. Yoon, Transport Phase Diagram for Superconducting Thin Films of Tantalum with Homogeneous Disorder, Phys. Rev. B 81, 020505(R) (2010).
- [5] N. P. Breznay and A. Kapitulnik, Particle-Hole Symmetry Reveals Failed Superconductivity in the Metallic Phase of Two-Dimensional Superconducting Films, Sci. Adv. 3, e1700612 (2017).

- [6] Y. H. Lin, J. Nelson, and A. M. Goldman, Suppression of the Berezinskii-Kosterlitz-Thouless Transition in 2D Superconductors by Macroscopic Quantum Tunneling, Phys. Rev. Lett. 109, 017002 (2012).
- [7] Y. Saito, Y. Kasahara, J. Ye, Y. Iwasa, and T. Nojima, Metallic Ground State in an Ion-Gated Two-Dimensional Superconductor, Science 350, 409 (2015).
- [8] L. Li, C. Chen, K. Watanabe, T. Taniguchi, Y. Zheng, Z. Xu, V. M. Pereira, K. P. Loh, H. Antonio, and C. Neto, Anomalous Quantum Metal in a 2D Crystalline Superconductor with Electronic Phase Nonuniformity, Nano Lett. 19, 4126 (2019).
- [9] A. W. Tsen, B. Hunt, Y. D. Kim, Z. J. Yuan, S. Jia, R. J. Cava, J. Hone, P. Kim, C. R. Dean, and A. N. Pasupathy, *Nature of the Quantum Metal in a Two-Dimensional Crystalline Superconductor*, Nat. Phys. **12**, 208 (2016).
- [10] A. Banerjee, A. Mohapatra, R. Ganesan, and P. S. A. Kumar, Restoring Superconductivity in the Quantum Metal Phase of NbSe₂ Using Dissipative Coupling, Nano Lett.

19, 1625 (2019).

- [11] E. Sajadi, T. Palomaki, Z. Fei, W. Zhao, P. Bement, C. Olsen, S. Luescher, X. Xu, J. A. Folk, and D. H. Cobden, *Gate-Induced Superconductivity in a Monolayer Topolog-ical Insulator*, Science **362**, 922 (2018).
- [12] C. Yang, Y. Liu, Y. Wang, L. Feng, Q. He, J. Sun, Y. Tang, C. Wu, J. Xiong, W. Zhang, X. Lin, H. Yao, H. Liu, G. Fernandes, J. Xu, J. M. Valles Jr., J. Wang, Y. Li, *Intermediate Bosonic Metallic State in the Superconductor-Insulator Transition*, Science **366**, 1505 (2019).
- [13] Y. Liu, Y. Xu, J. Sun, C. Liu, Y. Liu, C. Wang, Z. Zhang, K. Gu, Y. Tang, C. Ding, H. Liu, H. Yao, X. Lin, L. Wang, Q. K. Xue, and J. Wang, *Type-II Ising Superconductivity and Anomalous Metallic State in Macro-Size Ambient-Stable Ultrathin Crystalline Films*, Nano Lett. 20, 5728 (2020).
- [14] H. S. J. Van der Zant, W. J. Elion, L. J. Geerligs, and J. E. Mooij, *Quantum Phase Transitions in Two Dimen*sions: Experiments in Josephson-Junction Arrays, Phys. Rev. B 54, 10081 (1996).
- [15] A. J. Rimberg, T. R. Ho, C. Kurdak, J. Clarke, and A. C. Gossard, Dissipation-Driven Superconductor-Insulator Transition in a Two-Dimensional Josephson-Junction Array, Phys. Rev. Lett. 78, 2632 (1997).
- [16] H. S. J. Van der Zant, F. C. Fritschy, W. J. Elion, L. J. Geerligs, and J. E. Mooijet, *Field-Induced Superconductor-to-Insulator Transitions in Josephson-Junction Arrays*, Phys. Rev. Lett. **69**, 2971 (1992).
- [17] Z. Han, A. Allain, H. Arjmandi-Tash, K. Tikhonov, M. Feigel'man, B. Sacépé, and V. Bouchiat, *Collapse of Superconductivity in a Hybrid Tin-Graphene Josephson Junction Array*, Nat. Phys. **10**, 380 (2014).
- [18] C. G. L. Bøttcher, F. Nichele, M. Kjaergaard, H. J. Suominen, J. Shabani, C. J. Palmstrøm, and C. M. Marcus, Superconducting, Insulating and Anomalous Metallic Regimes in a Gated Two-Dimensional Semiconductor-Superconductor Array, Nat. Phys. 14, 1138 (2018).
- [19] S. Eley, S. Gopalakrishnan, P. M. Goldbart, and N. Mason, Approaching Zero-Temperature Metallic States in Mesoscopic Superconductor-Normal-Superconductor Arrays, Nat. Phys. 8, 59 (2012).
- [20] A. Kapitulnik, S. A. Kivelson, and B. Spivak, Anomalous Metals: Failed Superconductors, Rev. Mod. Phys. 91, 011002 (2019).
- [21] J. Wu and P. Phillips, Vortex Glass is a Metal: Unified Theory of The Magnetic-Field and Disorder-Tuned Bose Metals, Phys. Rev. B 73, 214507 (2006).
- [22] D. Das and S. Doniach, Existence of a Bose Metal at T = 0, Phys. Rev. B **60**, 1261 (1999).
- [23] D. Das and S. Doniach, Bose metal: Gauge-Field Fluctuations and Scaling for Field-Tuned Quantum Phase Transitions, Phys. Rev. B 64, 134511 (2001).
- [24] P. Phillips and D. Dalidovich, *The Elusive Bose Metal*, Science **302**, 243 (2003).
- [25] E. Shimshoni, A. Auerbach, and A. Kapitulnik, *Transport through Quantum Melts*, Phys. Rev. Lett. **80**, 3352 (1998).
- [26] B. Spivak, P. Oreto, and S. A. Kivelson, Theory of Quantum Metal to Superconductor Transitions in Highly Conducting Systems, Phys. Rev. B 77, 214523 (2008).

- [27] B. Spivak, A. Zyuzin, and M. Hruska, *Quantum Superconductor-Metal Transition*, Phys. Rev. B 64, 132502 (2001).
- [28] Victor M. Galitski, G. Refael, M. P. A. Fisher, and T. Senthil, Vortices and Quasiparticles near the Superconductor-Insulator Transition in Thin Films, Phys. Rev. Lett. 95, 077002 (2005).
- [29] A. E. White, R. C. Dynes, and J. P. Garno, *Destruc*tion of Superconductivity in Quench-Condensed Two-Dimensional Films, Phys. Rev. B 33, 3549 (1986).
- [30] H. M. Jaeger, D. B. Haviland, B. G. Orr, and A. M. Goldman, Onset of Superconductivity in Ultrathin Granular Metal Films, Phys. Rev. B 40, 182 (1989).
- [31] S. A. Wolf, D. U. Gubser, W. W. Fuller, J. C. Garland, and R. S. Newrock, *Two-Dimensional Phase Tran*sition in Granular NbN Films, Phys. Rev. Lett. 47, 1071 (1981).
- [32] D. W. Abraham, C. J. Lobb, M. Tinkham, and T. M. Klapwijk, *Reststive Transition in Two-Dimensional Ar*rays of Superconducting Weak Links, Phys. Rev. B 26, 5268 (1982).
- [33] C. J. Lobb, D. W. Abraham, and M. Tinkham, Theoretical Interpretation of Resistive Transition Data from Arrays of Superconducting Weak Links, Phys. Rev. B 27, 150 (1983).
- [34] A. M. Kadin, K. Epstein, and A. M. Goldman, *Renor-malization and the Kosterlitz-Thouless Transition in a Two-Dimensional Superconductor*, Phys. Rev. B 27, 6691 (1983).
- [35] B. I. Halperin and D. R. Nelson, *Resistive Transition in Superconducting Films*, J. low Temp. Phys. **36**, 599 (1979).
- [36] M. V. Feigel'Man, V. B. Geshkenbein, and A. I. Larkin, *Pinning and Creep in Layered Superconductors*, Physica C 167, 177 (1990).
- [37] I. S. Beloborodov, A. V. Lopatin, V. M. Vinokur, and K. B. Efetov, *Granular Electronic Systems*, Rev. Mod. Phys. **79**, 469 (2007).
- [38] S. Bose and P. Ayyub, A Review of Finite Size Effects in Quasi-Zero Dimensional Superconductors, Rep. Prog. Phys. 77, 116503 (2014).
- [39] S. Bose, P. Raychaudhuri, R. Banerjee, P. Vasa, and P. Ayyub, Mechanism of the Size Dependence of the Superconducting Transition of Nanostructured Nb, Phys. Rev. Lett. 95, 147003 (2005).
- [40] M. Lzvv and I. Rudnick, Ultrasonic Deteliaination of the Superconducting Energy Gap in Tantalum, Phys. Rev. 132, 1073 (1963).
- [41] G. Sambandamurthy, K. D. Gupta, and N. Chandrasekhar, *Effect of Granularity on the Insulator-Superconductor Transition in Ultrathin Bi Films*, Phys. Rev. B 64, 014506 (2001).
- [42] M. Tinkham, Introduction to Superconductivity, 2nd ed. (McGraw-Hill, 1996).
- [43] M. P. A. Fisher, Quantum Phase Transitions in Disordered Two-Dimensional Superconductors, Phys. Rev. B 65, 923 (1990).
- [44] N. Marković, C. Christiansen, and A. M. Goldman, *Thickness-Magnetic Field Phase Diagram at the Superconductor-Insulator Transition in 2D*, Phys. Rev. Lett. 81, 5217 (1998).