

RECEIVED: November 21, 2019
REVISED: March 2, 2020
ACCEPTED: March 5, 2020
PUBLISHED: March 19, 2020

Constraints on the parameter space in an inert doublet model with two active doublets

Marco Merchand and Marc Sher

High Energy Theory Group, College of William & Mary, Williamsburg, VA 23187, U.S.A.

E-mail: mamerchandmedi@email.wm.edu, mtsher@wm.edu

ABSTRACT: We study a three Higgs doublet model where one doublet is inert and the other two doublets are active. Flavor changing neutral currents are avoided at tree-level by imposing a softly broken Z_2' symmetry and we consider type I and type II Yukawa structures. The lightest inert scalar is a viable Dark Matter (DM) candidate. A numerical scan of the free parameters is performed taking into account theoretical constraints such as positivity of the scalar potential and unitarity of $2 \to 2$ scattering amplitudes. The model is further constrained by experimental results such as B physics lower limits on charged Higgs masses, Electroweak Precision Observables, LEP II, LHC Higgs measurements, Planck measurement of the DM relic abundance and WIMP direct searches by the LUX and XENON1T experiments. The model predictions for mono-jet, mono Z and mono Higgs final states are studied and tested against current LHC data and we find the model to be allowed. We also discuss the effects of abandoning the "dark democracy" assumption common in studies of inert models. Projected sensitivities of direct detection experiments will leave only a tiny window in the DM mass versus coupling plane that is compliant with relic density bounds.

Keywords: Jets, Phenomenological Models

ARXIV EPRINT: 1911.06477

27

Contents Introduction 2 Model description 3 The inert plus two doublet model 3 2.2 Mass eigenstates 5 Theoretical constraints 6 Positivity of the potential 6 3.2Unitarity 6 Experimental constraints 7 B physics constraints 7 Electroweak precision observables 8 4.2Constraints from LEP 8 4.4 LHC Higgs data 9 Relic density 4.59 4.6 Direct detection experiments 10 Comparison with superposition of IDM + 2HDM **10** Numerical scan of parameter space 11 Model predictions **15** 7.1Mono jet 16 7.2 Mono Z 18 7.3 Mono-Higgs 19 Discussion 21 Dark democracy lifted **22** Heavy Higgs decays **23** 10 Conclusions **25** A 2HDM parameters **26**

B EWPO formulas

1 Introduction

The nature of dark matter remains one of the biggest mysteries in physics. While evidence for the existence of DM has been very well established over the last decades, the Standard Model (SM) lacks a good DM candidate. It is therefore necessary to consider theories beyond the SM to address this issue.

One of the most conspicuous examples of a DM candidate is the so called WIMP whose mass is expected to be of order the electroweak scale $m_{\chi} \approx 100\,\mathrm{GeV}$ in order to give the correct annihilation cross section for DM depletion. Models with WIMP candidates exist in abundance in the literature. Perhaps the most famous example is the Minimal Supersymmetric Standard Model (MSSM), however the lack of evidence at the LHC for superpartners has prompted the physics community to look for alternative scenarios.

The inert two Higgs doublet model (IDM) stands as a well motivated non supersymmetric extension of the SM that has within it a viable DM candidate and is still consistent with theoretical and experimental bounds. Like other WIMP models, it predicts monojet, mono-Z, mono-Higgs and vector boson fusion plus missing transverse energy signals at the LHC [1].

However the parameter space of the IDM will become more constrained as the LHC program continues improving on its precision measurements of the electroweak sector and as more stringent bounds are placed on the annihilation cross section of DM by direct detection experiments in the upcoming future. Thus it is interesting to consider extensions of the IDM which predict additional phenomena but might evade some of these constraints.

The fact that the IDM doesn't allow CP violation in the scalar sector was one of the main motivations for Grzadkowski, Ogreid and Osland, ref. [2] to extend the IDM by adding an extra active $SU(2)_L$ Higgs doublet. They called it the IDM2 and scanned its parameter space imposing theoretical and experimental constraints to determine where DM abundance is acceptable and CP is violated. Although the issue of electroweak baryogenesis was not addressed by the authors they used the difference between the average and the maximal values of the electron electric dipole moment and the basis-independent invariants, introduced by Gunion and Haber in [3], to provide a measure of the amount of CP violation.

The same model was further studied by some of the same authors in refs. [4, 5]. In [4] the authors refined the basis invariants used in [2] to include the effect from the extra inert doublet and include DM direct detection constraints in their study. In ref. [5] the phenomenology of charged scalars at the LHC was studied.

Another interesting scenario that allows for CP violation is that of a 2HDM plus an inert gauge singlet scalar [6]. This model has fewer parameters and the DM is more inert, i.e. it doesn't have gauge interactions. In this model there are two independent portal couplings that allow decoupling between DM annihilation and scattering off nucleons and thus one has to take into account isospin violation i.e. the effective couplings of DM to the proton and the neutron are different and one has to rescale the experimental cross sections.

The CP conserved version of the IDM2 was studied in ref. [7] by Moretti and Yagyu, together with a model with 2 inert and one active doublet. They referred to these models as I(1+2)HDM and I(2+1)HDM respectively. They studied the constraints on the parameter

space from perturbative unitarity by calculating all possible scalar boson $2 \to 2$ elastic scatterings. They also included constraints from electroweak precision observables (EWPO) and provided the relevant formulas for the Peskin-Takeuchi S, T and U for both models.

The results of this paper were used in the I(1+2)HDM by Moretti, Rojas and Yagyu in [8] to calculate the one loop induced $H^{\pm}W^{\mp}Z$ vertex and study the parameter space where the branching fraction $H^{\pm} \to W^{\mp}Z$ can be of order 10% when the charged scalar is lighter than the top quark.

The I(2+1)HDM [9-11] has two inert doublets and thus can alleviate the tension with direct detection experiments in the low mass region. In the high mass region, it can bring the model to testable territory by decreasing the mass or increasing the Higgs DM coupling while keeping the required amount of DM relic density. See refs. [12-15] for further studies on this model.

In the past five years or so there has been little investigation of the I(1+2)HDM. An updated revision of the parameter space confronted with the data from run 2 of the LHC would be valuable. It is also important to do a detailed survey of the different mono object signals that arise as predictions of the model and to test them against LHC analyses.

In this work we study the CP conserving I(1+2)HDM with both type I and type II Yukawa interactions. We take into account theoretical constraints such as positivity of the scalar potential and unitarity constraints on the quartic couplings. B physics bounds on the charged Higgs mass $m_{H\pm}$ as a function of $\tan \beta$ are utilized. The most recent LHC Higgs data is enforced as well as the DM relic density results by Planck. Direct detection upper limits on the annihilation cross section as function of DM mass are used to find consistent regions of parameter space. The model was implemented in FeynRules [16] and we used micrOMEGAs [17–20] to calculate DM observables.

The outline of the paper is as follows: the model notation and conventions are introduced in section 2 together with the relevant free parameters. In section 3 we present the theoretical constraints that will be imposed. Section 4 contains the experimental restrictions the model needs to satisfy to be consistent. The differences between this model and a simple superposition of the IDM and 2HDM are outlined in section 5. A numerical scan of the parameter space is performed in section 6. The predictions of the model for different mono-object final states are examined in section 7. In section 8, we discuss the effects of abandoning the "dark democracy" assumption discussed in the next section; these effects can be substantial in this model. In section 9 we discuss constraints from heavy Higgs searches at the LHC. Section 10 contains our conclusions. We devote two appendices to include relevant formulas for the 2HDM parameters and for the oblique corrections.

2 Model description

2.1 The inert plus two doublet model

The I(1+2)HDM has two active $SU(2)_L$ Higgs doublets that we parametrize as follows

$$\Phi_1 = \begin{pmatrix} \varphi_1^+ \\ (v_1 + \rho_1 + i\chi_1)/\sqrt{2} \end{pmatrix}, \quad \Phi_2 = \begin{pmatrix} \varphi_2^+ \\ (v_2 + \rho_2 + i\chi_2)/\sqrt{2} \end{pmatrix}, \quad (2.1)$$

while the inert doublet is written as

$$\eta = \begin{pmatrix} \chi^+ \\ (\chi + i\chi_a)/\sqrt{2} \end{pmatrix}. \tag{2.2}$$

The model has a $Z_2 \times Z_2'$ symmetry, where the first factor is the inert-doublet Z_2 : $\eta \to -\eta$ (all other fields are neutral) and a softly broken Z_2' is introduced ($\Phi_1 \to \Phi_1$, $\Phi_2 \to -\Phi_2$,) on the Higgs doublets to avoid tree level FCNC's.

In this work we follow the notation of ref. [2] and we write the potential as

$$V(\Phi_1, \Phi_2, \eta) = V_{12}(\Phi_1, \Phi_2) + V_{3}(\eta) + V_{123}(\Phi_1, \Phi_2, \eta), \tag{2.3}$$

where V_{12} is the regular 2HDM potential with softly broken Z_2 , namely

$$V_{12}(\Phi_{1}, \Phi_{2}) = -\frac{1}{2} \left\{ m_{11}^{2} \Phi_{1}^{\dagger} \Phi_{1} + m_{22}^{2} \Phi_{2}^{\dagger} \Phi_{2} + \left[m_{12}^{2} \Phi_{1}^{\dagger} \Phi_{2} + \text{h.c.} \right] \right\}$$

$$+ \frac{\lambda_{1}}{2} (\Phi_{1}^{\dagger} \Phi_{1})^{2} + \frac{\lambda_{2}}{2} (\Phi_{2}^{\dagger} \Phi_{2})^{2} + \lambda_{3} (\Phi_{1}^{\dagger} \Phi_{1}) (\Phi_{2}^{\dagger} \Phi_{2}) + \lambda_{4} (\Phi_{1}^{\dagger} \Phi_{2}) (\Phi_{2}^{\dagger} \Phi_{1})$$

$$+ \frac{1}{2} \left[\lambda_{5} (\Phi_{1}^{\dagger} \Phi_{2})^{2} + \text{h.c.} \right], \qquad (2.4)$$

while the inert sector potential is simply written as

$$V_3(\eta) = m_\eta^2 \eta^\dagger \eta + \frac{\lambda_\eta}{2} (\eta^\dagger \eta)^2, \tag{2.5}$$

and the most general mixing terms between active and inert doublets is given by

$$V_{123}(\Phi_{1}, \Phi_{2}, \eta) = \lambda_{1133}(\Phi_{1}^{\dagger}\Phi_{1})(\eta^{\dagger}\eta) + \lambda_{2233}(\Phi_{2}^{\dagger}\Phi_{2})(\eta^{\dagger}\eta) + \lambda_{1331}(\Phi_{1}^{\dagger}\eta)(\eta^{\dagger}\Phi_{1}) + \lambda_{2332}(\Phi_{2}^{\dagger}\eta)(\eta^{\dagger}\Phi_{2}) + \frac{1}{2} \left[\lambda_{1313}(\Phi_{1}^{\dagger}\eta)^{2} + \text{h.c.} \right] + \frac{1}{2} \left[\lambda_{2323}(\Phi_{2}^{\dagger}\eta)^{2} + \text{h.c.} \right].$$
 (2.6)

As we are not interested in investigating electroweak baryogenesis in this scenario we will assume CP conservation for simplicity and take all the parameters in the scalar sector to be real. We also note that CP non-conservation introduces three mixing angles in the active scalar sector and requires some parameters to be complex. A full account of CP violation can be found in refs. [2, 4].

We adopt the "dark democracy" of the quartic couplings

$$\lambda_a \equiv \lambda_{1133} = \lambda_{2233},$$

$$\lambda_b \equiv \lambda_{1331} = \lambda_{2332},$$

$$\lambda_c \equiv \lambda_{1313} = \lambda_{2323},$$
(2.7)

this simplification reduces the number of parameters significantly. As we will see in section 8, relaxing this assumption, which is common in IDM studies, can have a substantial effect in this particular model.

The softly broken Z'_2 gives rise to four different Yukawa interactions. For a review see ref. [21]. In this work we focus on type I model in which all fermions have charge -1 under

the Z_2' and couple to Φ_2 and the type II model which has down quarks and leptons to be neutral under Z_2' thus coupling to Φ_1 and the up quarks are odd which couples them to Φ_2 . The other two types of models called lepton-specific and flipped have identical couplings to quarks as the type I and type II model respectively and are not considered here.

2.2 Mass eigenstates

The diagonalization of the CP odd fields as well as the charged scalars is carried out by the orthogonal transformation (see appendix A for details)

$$\begin{pmatrix} \chi_1 \\ \chi_2 \end{pmatrix} = \begin{pmatrix} c_{\beta} & -s_{\beta} \\ s_{\beta} & c_{\beta} \end{pmatrix} \begin{pmatrix} G^0 \\ A \end{pmatrix}, \quad \begin{pmatrix} \varphi_1^+ \\ \varphi_2^+ \end{pmatrix} = \begin{pmatrix} c_{\beta} & -s_{\beta} \\ s_{\beta} & c_{\beta} \end{pmatrix} \begin{pmatrix} G^+ \\ H^+ \end{pmatrix}, \tag{2.8}$$

where $c_{\beta} = \cos \beta$, $s_{\beta} = \sin \beta$ and $\tan \beta \equiv v_2/v_1$. G^0 is the neutral Goldstone boson and A is the physical pseudoscalar while G^{\pm} is the charged Goldstone boson and H^+ is the charged Higgs.

The physical CP even scalars are obtained by the rotation

$$\begin{pmatrix} \rho_1 \\ \rho_2 \end{pmatrix} = \begin{pmatrix} c_{\alpha} - s_{\alpha} \\ s_{\alpha} & c_{\alpha} \end{pmatrix} \begin{pmatrix} H \\ h \end{pmatrix}, \tag{2.9}$$

where h and H correspond to the lighter and heavier CP even scalar states respectively.

Notice that there are 8 real parameters in the scalar potential V_{12} and $\tan \beta = v_1/v_2$ giving a total of 9 parameters. However the minimization conditions of the potential reduce the number of free parameters down to 7. Here we choose as free parameters the following

$$S_1 = \left\{ m_h, m_H, m_A, m_{H^{\pm}}, m_{12}^2, \alpha, \beta \right\}, \tag{2.10}$$

which we will call the "active" set as it corresponds to the active Higgs doublets. We write m_{12}^2 explicitly in this set as it can have positive or negative values.

Since the inert doublet is endowed with a discrete Z_2 symmetry its field components do not mix with the Higgs eigenstates and the mass matrices are trivially diagonal in this sector. One can thus solve for the quartic couplings in favor of the squared masses and the quadratic mass term m_{η}^2 as follows

$$\lambda_a = \frac{2(m_{\chi^{\pm}}^2 - m_{\eta}^2)}{v^2},\tag{2.11}$$

$$\lambda_b = \frac{m_{\chi_a}^2 - 2m_{\chi^{\pm}}^2 + m_{\chi}^2}{v^2},\tag{2.12}$$

$$\lambda_c = \frac{-m_{\chi_a}^2 + m_{\chi}^2}{v^2}. (2.13)$$

The inert sector $V_3 + V_{123}$ is thus characterized by 5 parameters

$$S_2 = \{ m_{\chi}, m_{\chi_a}, m_{\chi^{\pm}}, m_{\eta}^2, \lambda_{\eta} \}, \qquad (2.14)$$

which we call the "inert" set of parameters. The full set of free parameters is thus given by $S = S_1 + S_2$. The SM Higgs boson is fixed to $m_h = 125$ GeV therefore the effective number of free parameters is reduced to 11. Notice that we write m_{η}^2 explicitly in S_2 as it can have positive or negative values.

When the active doublets get a vev the quadratic mass term for the neutral component of the inert doublet is given by

$$V \supseteq m_{\eta}^2 \eta^{\dagger} \eta + \frac{v^2}{2} \left(\lambda_a \eta^{\dagger} \eta + \lambda_b |\eta^0|^2 + \lambda_c Re[(\eta^0)^2] \right), \tag{2.15}$$

therefore in order for η not to develop a vev one has to require

$$m_{\eta}^2 + \frac{v^2}{2}(\lambda_a + \lambda_b + \lambda_c) = m_{\chi}^2 > 0,$$
 (2.16)

which is automatically satisfied and where we used the expressions for the quartic couplings given above.

3 Theoretical constraints

In this section we provide the theoretical constraints that will be imposed on our numerical scan later in section 6. These formulas have been derived before, see refs. [2, 7], but we include them here for completeness.

3.1 Positivity of the potential

The following inequalities involving the quartic couplings provide the sufficient conditions for positivity of the scalar potential [2]

$$\lambda_1 > 0, \quad \lambda_2 > 0, \quad \lambda_n > 0, \tag{3.1}$$

$$\lambda_x > -\sqrt{\lambda_1 \lambda_2}, \quad \lambda_y > -\sqrt{\lambda_1 \lambda_\eta}, \quad \lambda_y > -\sqrt{\lambda_2 \lambda_\eta},$$
 (3.2)

$$\lambda_y \ge 0 \lor \left(\lambda_\eta \lambda_x - \lambda_y^2 > -\sqrt{(\lambda_\eta \lambda_1 - \lambda_y^2)(\lambda_\eta \lambda_2 - \lambda_y^2)}\right). \tag{3.3}$$

where

$$\lambda_x = \lambda_3 + \min\left(0, \lambda_4 - |\lambda_5|\right),\tag{3.4}$$

$$\lambda_y = \lambda_a + \min(0, \lambda_b - |\lambda_c|). \tag{3.5}$$

In ref. [2] these conditions were presented as necessary and sufficient. However it has been shown in ref. [22] that these conditions are only sufficient but not necessary. Thus there can be regions of parameter space which violate the conditions above but still have a scalar potential that is bounded from below. In this work we will implement these constraints to guarantee positivity.

3.2 Unitarity

The magnitude of the quartic couplings can also be constrained by requiring unitarity of the S-matrix. The calculation of the s-wave amplitude matrix for all possible $2 \rightarrow 2$

elastic scatterings of scalar bosons for this model was done in ref. [7]. The requirement for unitarity can be translated into the following conditions

$$|x_i| < 8\pi, \quad (i = 1, \dots 9),$$
 (3.6)

$$|y_j^{\pm}| < 8\pi, \quad (j = 1, \dots 6),$$
 (3.7)

where x_i are the eigenvalues of the following matrices

$$X_{1} = \begin{pmatrix} 3\lambda_{\eta} & 2\lambda_{a} + \lambda_{b} & 2\lambda_{a} + \lambda_{b} \\ 2\lambda_{a} + \lambda_{b} & 3\lambda_{1} & 2\lambda_{3} + \lambda_{4} \\ 2\lambda_{a} + \lambda_{b} & 2\lambda_{3} + \lambda_{4} & 3\lambda_{2} \end{pmatrix}, \quad X_{2} = \begin{pmatrix} \lambda_{\eta} & \lambda_{b} & \lambda_{b} \\ \lambda_{b} & \lambda_{1} & \lambda_{4} \\ \lambda_{b} & \lambda_{4} & \lambda_{2} \end{pmatrix}, \quad X_{3} = \begin{pmatrix} \lambda_{\eta} & \lambda_{c} & \lambda_{c} \\ \lambda_{c} & \lambda_{1} & \lambda_{5} \\ \lambda_{c} & \lambda_{5} & \lambda_{2} \end{pmatrix}, \quad (3.8)$$

and

$$y_1^{\pm} = \lambda_3 + 2\lambda_4 \pm 3\lambda_5,\tag{3.9}$$

$$y_2^{\pm} = \lambda_a + 2\lambda_b \pm 3\lambda_c, \tag{3.10}$$

$$y_3^{\pm} = \lambda_3 \pm \lambda_5,\tag{3.11}$$

$$y_4^{\pm} = \lambda_a \pm \lambda_c, \tag{3.12}$$

$$y_5^{\pm} = \lambda_3 \pm \lambda_4,\tag{3.13}$$

$$y_6^{\pm} = \lambda_a \pm \lambda_b, \tag{3.14}$$

notice that in the most general case there are 18 eigenvalues while in our scenario with the dark democracy assumption the are only 15. The formulas for the most general case are given in ref. [7].

As shown in [23] several vacuum solutions of the 2HDM may coexist at tree-level and one has to check that the vacuum chosen corresponds to the global minimum of the potential. However in refs. [4, 5] it has been mentioned that checking of this restriction is computationally very expensive and that it only eliminates about order 10 % of the points in parameter space that satisfy all other restrictions. Even if one imposes the tree level global minimum conditions, running effects could drive some quartic couplings negative at high energy scales rendering the minimum metastable. A dedicated study of these running effects is beyond the scope of this paper.

4 Experimental constraints

4.1 B physics constraints

Flavor observables, e.g. the b-meson decay $B \to X_s \gamma$ receive corrections from charged Higgs boson loops and therefore its branching fraction impose constraints on the charged Higgs mass $m_{H\pm}$. The mass of the inert charged Higgs field χ^{\pm} is innocuous to flavor observables as it doesn't couple to fermions. The most recent fits of the 2HDM to experimental data on flavor physics constraints have been presented in refs. [24–26], for all four types of Yukawa interactions.

For the type I model we use the most conservative bounds of ref. [25] while for the type II model we use the $\tan \beta$ independent bound $m_{H\pm} > 600 \,\text{GeV}$.

4.2 Electroweak precision observables

The 1-loop corrections to the gauge bosons two-point functions can be encoded by the Peskin-Takeuchi S, T and U parameters, also known as oblique parameters. The difference between the value of this parameters in this model and the SM is written as

$$\Delta S[I(1+2)HDM] = \Delta S_A + \Delta S_I,$$

$$\Delta T[I(1+2)HDM] = \Delta T_A + \Delta T_I,$$

$$\Delta U[I(1+2)HDM] = \Delta U_A + \Delta U_I.$$
(4.1)

where the subscript A stands for the contribution of loop effects due to the active Higgs doublets Φ_1 and Φ_2 while the subscript I stands for the inert doublet η contribution, i.e., at 1-loop the effects coming from the active and inert doublets are simply additive.

The oblique parameters in the general 2HDM were calculated in [27] and in the IDM in [28]. The formulas for the I(1+2)HDM were presented in ref. [7] and we include them in appendix B.

With U=0 fixed, the current measured values of the S and T parameters assuming $m_h=125$ GeV are given by [29]

$$\Delta S = 0.06 \pm 0.09, \quad \Delta T = 0.1 \pm 0.07,$$
 (4.2)

with correlation coefficient 91%. For every point of parameter space we calculate the S and T parameters and perform a chi-square test taking into account the correlation coefficient and exclude all points that lie outside the 2σ confidence level contour.

4.3 Constraints from LEP

The widths of the gauge Z and W bosons have been measured very precisely at LEP experiments [30–32]. Thus in order to ensure that the decay of the gauge bosons to inert and active scalar sectors are kinematically forbidden we impose the following constraints on the scalar masses

$$2m_{H^{\pm}} > m_Z, \quad 2m_{\gamma^{\pm}} > m_Z,$$
 (4.3)

for $Z \to H^+H^-$, $\chi^+\chi^-$,

$$m_A + m_H > m_Z, \quad m_\chi + m_{\chi_a} > m_Z, \tag{4.4}$$

for $Z \to HA$, XX_a and

$$m_H + m_{H\pm} > m_W, \quad m_A + m_{H\pm} > m_W, \tag{4.5}$$

$$m_{\chi} + m_{\chi \pm} > m_W, \quad m_{\chi_a} + m_{\chi \pm} > m_W, \tag{4.6}$$

for $W^{\pm} \to HH^{\pm}, AH^{\pm}, \chi\chi^{\pm}, \chi_a\chi^{\pm}$.

We also take into account the LEPII MSSM limits applied to the IDM as derived in [33]. These results exclude the intersection of conditions

$$m_X < 80 \text{ GeV}, \quad m_{X_a} < 100 \text{ GeV}, \quad m_{X_a} - m_X > 8 \text{ GeV}.$$
 (4.7)

Furthermore, LEP collaborations have searched for charged Higgs bosons [34] and have found no significant excess relative to SM backgrounds. In this work we take the conservative lower bound

$$m_{H^{\pm}}, m_{X^{\pm}} > 70 \text{ GeV},$$
 (4.8)

as was found in ref. [35], see also ref. [25].

4.4 LHC Higgs data

As discussed in section 2, the I(1+2)HDM is determined by 12 free parameters. However we fix the value of $m_h = 125 \,\text{GeV}$ such that the field h corresponds to the SM Higgs boson. We also notice that the Higgs boson couplings to vector bosons normalized to the SM value are $g_{hVV} = \sin{(\beta - \alpha)}$ and measurements of this coupling at the LHC are very consistent with the SM value of $g_{hVV}^{\text{SM}} = 1$ at the level of 10% and is expected to improve at the HL-LHC [36] to about 2% accuracy.

In this work we focus on the case where χ is the lightest particle in the inert sector, i.e. $M_{\chi} < M_{\chi_a}$ and $M_{\chi} < M_{\chi^{\pm}}$. For light enough dark matter, $M_{\chi} < m_h/2$ the invisible decay channel of the Higgs boson is kinematically open and is given by

$$\Gamma(h \to \chi \chi) = \frac{(\lambda_a + \lambda_b + \lambda_c)^2}{32\pi} \frac{v^2}{m_h} \sin^2(\beta - \alpha) \sqrt{1 - \frac{4M_\chi^2}{m_h^2}}.$$
 (4.9)

Constraints on the Higgs boson branching ratio to invisible final states have been reported by the ATLAS collaboration to be $BR(h \to \text{invisible}) < 28\%$ at the 95% C.L. The most recent constraint has been reported by CMS group and is given by [37]

$$BR(h \to \text{invisible}) < 19\%,$$
 (4.10)

at the 95% C.L. We will use this bound in our numerical scan.

It is well known that in the 2HDM the effective coupling of the Higgs bosons to pairs of photons receive contributions from charged scalar loops. In the I(1+2)HDM the Higgs couplings to photons receive extra contributions from loops of inert charged Higgs χ^{\pm} . We have implemented the effective gg and $\gamma\gamma$ couplings of the Higgs bosons in micrOMEGAs.

To take into account the experimental constraints from all different Higgs signal strengths measured at the LHC and the Tevatron we have used the Lilith library [38]. In addition, exclusion limits from heavy Higgs searches are taken into account by use of the HiggsBounds [39] code.

4.5 Relic density

The latest results from the Planck collaboration [40] give the following value for the DM relic density

$$\Omega_{\rm DM}h^2 = 0.120 \pm 0.001. \tag{4.11}$$

In the numerical scan we allow the model to predict the dark matter under-abundance as other field components could contribute to the relic density and impose the upper bound as an experimental constraint. The relic density $\Omega_{\rm DM}^{\rm Planck}h^2$ was evaluated with

the micrOMEGAs package [17]. The annihilation into three body final state with a virtual Z and W bosons were included in the calculation of the relic density.

We assume 10% theoretical uncertainty as the calculation of the relic density is performed at tree-level. Thus we inflated the experimental error to 10% of the central value and use two standard deviations to set limits

$$\Omega_{\rm DM}^{\rm limit} h^2 = 0.120 \pm 2 \times 0.012.$$
 (4.12)

4.6 Direct detection experiments

Experiments such as LUX [41], PANDAX-II [42] and the XENON1T [43] place constraints on the spin-independent cross section of Weakly interacting Massive Particles (WIMP) off nucleons as a function of the WIMP mass.

We have used the micrOMEGAs package [17] to evaluate the spin-independent cross section for DM scattering off a proton. To constraint the model parameters we rescale the cross section by a factor $\Omega_{\rm DM}/\Omega_{\rm DM}^{\rm Planck}$ that takes into account that χ represents only a part of the total DM.

To calculate the spin independent (SI) amplitude micrOMEGAs calculates the effective coupling of the DM candidate with quarks and automatically takes into account loop contributions from box diagrams following the model independent calculation of ref. [44]. The DM-quark amplitudes are related to the DM-nucleon amplitudes by form factors that are stored as global parameters. We have checked that the effect of isospin violation is negligible in this scenario in contrast to the 2HDM plus a gauge singlet scalar [6] where this effect was found to be negligible in the type-I model allowing the direct use of the experimental upper limits, while it was more significant for the type-II.

We note that there are two loop triangle diagrams with either h or H being exchanged. In the alignment limit $\sin(\beta - \alpha) = 1$ only h exchange is supported and the coupling strength scales as

$$\lambda_{abc} \equiv \lambda_a + \lambda_b + \lambda_c = 2\frac{m_\chi^2 - m_\eta^2}{v^2},\tag{4.13}$$

therefore the DM-nucleon interaction is determined by the difference between the DM mass and the quadratic mass term of the inert doublet potential. This is the same scaling behavior of the invisible decay width of the Higgs boson, see equation (4.9). Contrary to a naive expectation, the potential mass term m_{η} is phenomenologically relevant as for a given DM mass value it moderates several DM observables.

In the IDM the bounds from indirect detection experiments, e.g. AMS-02 or Fermi-LAT are much weaker than the LHC and direct detection constraints above, see refs. [45, 46]. Hence we do not consider constraints coming from direct detection experiments in this work.

5 Comparison with superposition of IDM + 2HDM

Although some constraints e.g. the change in the Peskin-Takeuchi parameters at leading order, are a simple sum of the active and inert sector contributions, it must be emphasized that in general the I(1+2)HDM is not just a simple superposition of the regular IDM and 2HDM.

The addition of an extra active doublet to the regular IDM gives rise to notable differences from just the regular IDM or 2HDM. These differences are encoded in the quartic couplings which parametrize the interaction between the two sectors and are given in eqs. (2.7). The most important ones in this paper are the following:

- Positivity and Unitarity. At the theoretical level, the quartic couplings lead to non-trivial positivity as well as unitarity conditions which are not just the sum of conditions given in the IDM and 2HDM, see sections 3.1 and 3.2.
- Effective coupling to photons. The Higgs coupling to a pair of photons receives loop contributions from both active and inert charged Higgs states. Depending on the sign and size of the quartic and trilinear Higgs couplings there can be cancellations or enhancements between the two diagrams, an effect that is not present in either the IDM or 2HDM.
- Invisible decays and DM annihilation. The invisible decay channel of Higgs states as well as the decay mode into charged inert states $h, H \to \chi^+ \chi^-$ arise naturally in this scenario while they are absent in just the 2HDM. These decay modes are further controlled by the mixing angles of the active sector so that $g_{h\chi\chi} \propto \lambda_{abc} \sin{(\beta \alpha)}$ and $g_{H\chi\chi} \propto \lambda_{abc} \cos{(\beta \alpha)}$ hence in the alignment limit only the SM Higgs is allowed to decay invisibly. This also affects the amplitude of DM annihilation via the Higgs mediated diagrams which is important mostly in the low mass region. The are also quartic couplings which are independent of the mixing angles, namely

$$g_{\chi\chi hh} = g_{\chi\chi HH} = \lambda_{abc}, \quad g_{\chi\chi AA} = \lambda_a + \lambda_b - \lambda_c,$$
 (5.1)

which are mainly relevant in the high mass region.

Mono object production. The cross sections for mono-jet, mono Z and mono Higgs
final states pick up contributions from the active doublet states which are not present
in the IDM alone. Although for mono-jet and mono Z these effects turn out to be
negligible for the total cross section, they can be substantial for mono Higgs final
states which are also controlled by trilinear Higgs couplings coming from the 2HDM
exclusively.

6 Numerical scan of parameter space

We perform a random scan of the free parameters of the model, according to the following ranges

$$2 \le \tan \beta \le 10,\tag{6.1}$$

$$0 \le \beta - \alpha \le \pi,\tag{6.2}$$

$$10 \,\text{GeV} \le m \le 1000 \,\text{GeV}, \quad \text{with } m = m_H, m_A, m_\chi, m_{\chi_a},$$
 (6.3)

$$m_Z/2 \,\text{GeV} \le m \le 1000 \,\text{GeV}, \quad \text{with } m = m_{H\pm}, m_{\chi\pm},$$
 (6.4)

$$-1 \,\text{TeV}^2 \le m_{12}^2 \le 1 \,\text{TeV}^2,\tag{6.5}$$

$$-1 \,\text{TeV}^2 \le m_\eta^2 \le 1 \,\text{TeV}^2,$$
 (6.6)

$$0 \le \lambda_{\eta} \le 8\pi. \tag{6.7}$$

The scan is done in a succession of cuts as follows:

- 1. Cut 1. We first random scan the parameters imposing the positivity, unitarity and B physics constraints of sections (3.1), (3.2) and (4.1) respectively. The conditions $m_{\chi} < m_{\chi_a}$ and $m_{\chi} < m_{\chi\pm}$ are implemented to make sure χ is the lightest inert scalar. We also avoid the degenerate regime where the CP even active scalar has mass in the range $m_H \in [123, 128] \,\text{GeV}$.
- 2. Cut 2. In this cut we evaluate a chi-square function giving the 2σ confidence region where EWPO are satisfied and impose LEP constraints given in sections (4.2) and (4.3) respectively.
- 3. Cut 3. We apply the constraints coming from the Higgs boson signal strengths and heavy Higgs searches given in section 4.4. We discard all points that give DM overabundance see equation (4.12).
- 4. Cut 4. Finally we throw away all points in the parameter space that produce spin-independent cross section above the quoted limits by LUX and XENON1T experiments. The bounds from PANDAX-II experiment are less severe and thus are not imposed. Data from XENON1T was taken from [47].

There is almost no correlation between the active and inert parameter sets, S_1 and S_2 , that we introduced in section 2.2 thus we choose to present the results of the parameter scan in figure 1 in terms of the most relevant parameters that affect the relic density, namely the DM mass m_{χ} and the quadratic mass term of the inert sector m_{η} . From the plots it is evident that as the various parameter scan cuts are applied the m_{χ} and m_{η} parameters are forced to become more degenerate. The reason can be seen from eq. (4.13), where one can see that the degeneracy is a result of λ_{abc} not being too large.

During the scan we only imposed the Planck upper limit (4.12) on the relic density as there can be other components or dark sectors that contribute to DM production. The most salient result from these figures is the identification of two regions where the experimental lower bound on the relic density is also satisfied. There is a low mass region with DM mass in the range [57,73] GeV and a high mass region with m_{χ} in the range [500,1000] GeV. These points are highlighted in green on the figure. We will refer to these low and high DM mass regions compliant with Planck limits as the low-DM region (LDM) and high-DM region (HDM). We want to note here that the identification of the LDM and HDM regions agrees with the parameter space study of ref. [4], see figure 2 in that reference. The plots presented in figure 1 were generated for the type-I model. For the type II model no qualitative difference arises therefore the plots are not presented.

The allowed values for the mixing angles in the active sector are mainly constrained by the measured Higgs signal strengths. We present scatter plots for the $\cos (\beta - \alpha)$ - $\tan \beta$

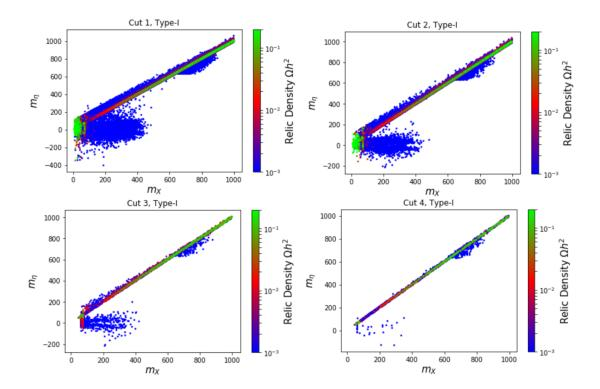


Figure 1. Allowed points of parameter space that survived the succession of cuts. In Cut 1 (upper left) we applied unitarity, positivity and B physics constraints, in Cut 2 (upper right) shows points that survive after imposing EWPO and LEP constraints, in Cut 3 (lower left) the LHC constraints on the Higgs boson signal strengths and heavy Higgs searches limits were imposed as well as the upper bound on DM relic abundance are applied and finally in Cut 4 (lower right) the LUX and XENON1T experimental results on the spin independent cross section were implemented. In the vertical axis we took the square root of the absolute value of inert sector mass parameter m_{η} so that negative allowed values correspond to $-m_{\eta}^2$ in the scalar potential.

parameter space consistent with the parameter scan in figure 2. Superimposed and colored green are the points that also comply with Planck lower limits on the relic density. One can notice that DM constraints have a moderate impact on the parameter space of the mixing angles. The upper panel plots agree with the overall shape from the latest 2HDM fit presented in ref. [26]. Also shown is the $\cos(\beta - \alpha)$ - λ_{abc} plane which shows that relic density constraints are not affected by the allowed range of $\cos(\beta - \alpha)$ but only by the absolute value of the portal interaction λ_{abc} .

When the projected upper bounds from the LZ collaboration [48] are applied to the "LDM+HDM" data set we find that the allowed parameter space can be dramatically diminished sending the model to a fine tuned region where $|\lambda_{abc}| \leq 5 \times 10^{-4}$ (corresponding to $|m_{\eta} - m_{\chi}| \leq 0.1 \,\text{GeV}$) in LDM and $|\lambda_{abc}| \leq 0.02$ (corresponding to $|m_{\eta} - m_{\chi}| \leq 0.25 \,\text{GeV}$) in HDM. This can be appreciated in figure 3 which shows the m_{χ} - λ_{abc} parameter space points for LDM+HDM and LDM.

One can also observe that for the LDM region there would be a tiny window that survives with $70 \le m_\chi \le 72.5 \,\text{GeV}$. The effects of the XENON1T and projected LZ bounds

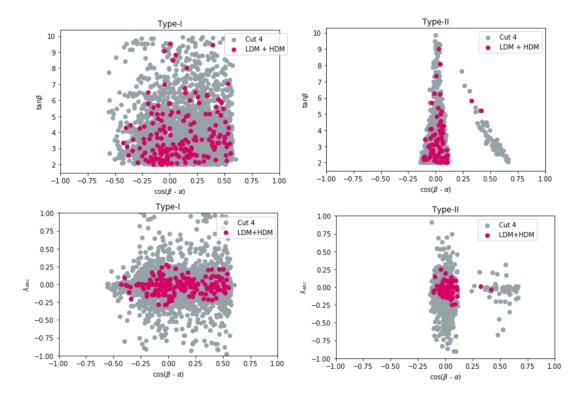


Figure 2. Parameter space points in the $\cos(\beta - \alpha)$ -tan β (upper) and $\cos(\beta - \alpha)$ - λ_{abc} (lower) planes. All points survived the cut 4 of the parameter scan while the green dots are also compliant with Planck lower limit.

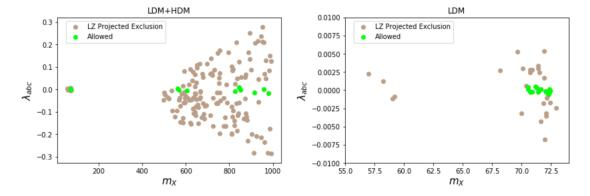


Figure 3. LDM+HDM (left) and LDM (right) regions where points colored brown would be excluded by LZ projected upper limits while points colored green would still be allowed.

can be further appreciated in figure 4 where we plot the spin independent scattering cross section with nucleons as a function of the DM mass keeping the portal interaction fixed, i.e. for each value of m_{χ} we fixed m_{η} such that λ_{abc} remains fixed. We chose three benchmark points: BP1 with the maximum absolute value for λ_{abc} and BP2 and BP3 which where drawn from the LDM+HDM region that would not be ruled out by the projected LZ bounds, corresponding to green colored points in figure 3. The rest of the free parameters remained fixed and the benchmark points are displayed in table 1. Since for each benchmark

	$\tan \beta$	$c_{\beta-\alpha}$	m_{12}	m_H	m_A	$m_{H\pm}$	$m_{\chi a}$	$m_{\chi\pm}$	λ_{η}	λ_{abc}
BP1	2.06	-0.02	49	261	307	222	919	920	6	-0.28
BP2	2.56	-0.38	91	295	129	281	924	920	0.32	-0.015
BP3	2.21	-0.08	-225	82	100	203	363	142	3.25	-4×10^{-4}

Table 1. Benchmark points as drawn originally from the numerical scan which correspond to the curves of figure 4. We took the square root of the absolute value of active sector mass parameter m_{12} so that a negative value corresponds to $-m_{12}^2$ in the scalar potential. All mass parameters are in GeV units.

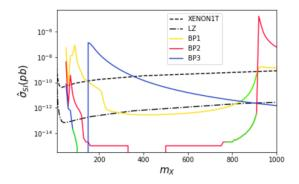


Figure 4. DM spin independent scattering cross section with nucleons as function of m_{χ} for benchmark points of table 1. The upper limits from XENON1T (dashed) and projected from LZ (dashed-dotted) experiments are shown for comparison. For each curve, the green segments are allowed by all theoretical and experimental constraints.

value chosen we are varying the DM mass, we indicate with color green on each curve the segment that remains consistent with all the constraints.

7 Model predictions

We devote this section to studying mono object signals plus missing transverse energy and the prospects for the LHC to probe them. Of particular interest are processes with a jet, a Z boson or a Higgs boson in the final state. For the rest of this section, unless otherwise noted, whenever we refer to the allowed parameters in our scan we imply all points that fall into the whole LDM + HDM region where relic density is fully accounted by the inert sector of this model. The study of signals at lepton colliders in this model are left for future work. In the IDM this has been investigated in refs. [49–51].

In the calculation of the production rates we implemented the following configurations and cuts:

- 1 For the proton initial states we used the PDF NNPDF23_lo_as_0130_qed [52, 53] that is implemented within CalcHEP.
- 2 The QCD renormalization and factorization scales were set equal to the missing transverse momentum of the final states for all processes.

- 3 A minimum cut of 100 GeV is placed on the missing transverse momentum for all processes.
- 4 For all processes, the proton and jets have been defined as composite states of a gluon and all quarks except the top.

The calculation of the cross sections is performed by CalcHEP at leading order in perturbation theory. In this work, we are not including higher order corrections. In a detailed study of the inert doublet model [54], these corrections were included, including a discussion of the choice of renormalization and factorization scales and the K-factors for the production cross sections. This model, however, has many more parameters than the simple inert doublet model, some of which (such as heavy scalar masses) will not be measured in the near future, and thus it would seem premature to include these effects. Including them would not have a substantial qualitative effect on our results.

What are the experimental bounds and prospects? A very detailed analysis is beyond the scope of this paper, and would also depend on several extra parameters. However one can get a rough idea from the IDM analyses in recent works of refs. [54] and [55]. The latter paper gives approximate bounds from Run 2 (their figure 13) and show that the upper bounds are one to two orders of magnitude above the expected value in the IDM. Our results are the same order of magnitude for light m_{χ} (which is the expected region if χ is the dark matter). After 3000 fb⁻¹ at the HL-LHC, the expected reach becomes comparable to the IDM results for low masses, and the same is true in our case. The same is true for the mono Z signature in the next section. Of course, should an additional active doublet be detected, a much more detailed analysis would be in order.

7.1 Mono jet

In addition to ref. [54], mono jet signals have been studied in the context of the inert two Higgs doublet model, see e.g. refs. [1, 46, 55], see also ref. [56] for related studies in other Higgs portal scenarios. In a similar way, the I(1+2)HDM predicts two different kinds of jet plus missing transverse energy final states. The two possibilities are $pp \to j\chi\chi_a$ and $pp \to j\chi\chi_a$ respectively.

The process $pp \to j\chi\chi$ is determined by the couplings of the Higgs eigenstates to fermions which control the production cross section by gluon fusion. The most important contribution comes from top quark loops and the couplings to quarks scale as g_{htt} , $g_{Htt} \propto 1/\tan\beta$ for both type-I and -II models.

The other parameter affecting the mono-jet production is given by the interaction of the Higgs eigenstates with the DM particle which goes as $\lambda_{abc} \sin{(\beta - \alpha)}$ for h and as $\lambda_{abc} \cos{(\beta - \alpha)}$ for H where $\lambda_{abc} \equiv \lambda_a + \lambda_b + \lambda_c$ was defined in eq. (4.13). Therefore in the alignment limit only the SM Higgs will mediate this process.

Thus we expect that the biggest effects will come from the maximum absolute value allowed for the Higgs DM coupling and for small values of $\tan \beta$. We have chosen three benchmark points (see table 2) with maximum absolute value of $\lambda_{abc} \approx 0.2$ for three different values of $\cos (\beta - \alpha)$. Cross sections for the process $pp \to j\chi\chi$ are presented in figure 5 below. For BP4 we chose the minimum value of $\cos (\beta - \alpha)$ for comparison. Since

	$\tan \beta$	$c_{\beta-\alpha}$	m_{12}	m_H	m_A	$m_{H\pm}$	$m_{\chi a}$	$m_{\chi\pm}$	λ_{η}	λ_{abc}
BP4	4.26	6×10^{-4}	-80	108	407	88	894	895	3.48	0.25
BP5	3.65	0.5	250	358	315	380	834	836	7.8	0.21
BP6	3.55	-0.34	86	256	67	238	818	815	5.78	-0.20

Table 2. Benchmark points as drawn originally from the numerical scan which correspond to the curves of figure 5. We took the square root of the absolute value of active sector mass parameter m_{12} so that a negative value corresponds to $-m_{12}^2$ in the scalar potential. All mass parameters are in GeV units.

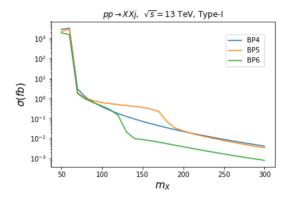


Figure 5. Cross sections for mono jet production $j\chi\chi$ as a function of DM mass for the benchmark points presented in table 2. The mass squared parameter m_{η}^2 was also varied so that the portal coupling λ_{abc} remained fixed as displayed on the table.

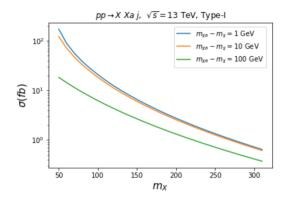


Figure 6. Cross sections for the process $pp \to j\chi\chi_a$ for different mass separations.

in type-II model the deviations from alignment limit are more stringent, we present cross sections for the type-I only.

The other possibility for monojet final state is given by the process $pp \to j\chi\chi_a$. This is even simpler to describe as the only relevant parameters are the DM masses m_χ and $m_{\chi a}$. A Z boson is mediated in this process and the $Z\chi\chi_a$ vertex is fixed by electroweak parameters. The effect is more significant for small mass separation. This effect can be appreciated in figure 6 where we plot the cross section as a function of m_χ for different mass separations.

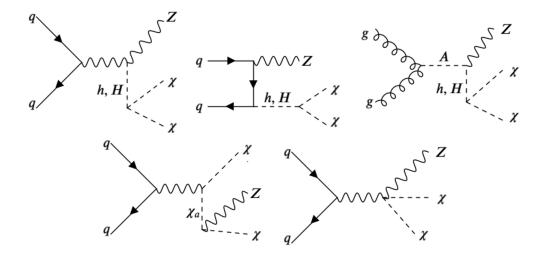


Figure 7. Feynman diagrams contributing to the mono Z process.

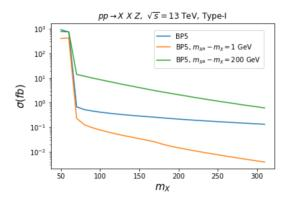


Figure 8. Cross sections for the mono-Z object final state for BP5 of table 2. The parameter m_{χ_a} was varied according to different mass separations as shown in the legends.

7.2 Mono Z

Another interesting signal that arises within this model is the mono Z final state. The relevant diagrams for this process are displayed in figure 7. There are Higgs mediated diagrams which are determined by the λ_{abc} coupling and are displayed in the first row of figure 7. The interaction between the active heavy states and a Z boson scales as $g_{AHZ} \propto \sin(\beta - \alpha)$ while the heavy Higgs coupling to DM is proportional to $\cos(\beta - \alpha)$, therefore away from the alignment limit the pseudoscalar and heavy Higgs contribute to the cross section as shown in the third diagram of the first row. This effect is however insignificant and the total cross section is dominated by the diagrams of the second row. This type of diagrams (second row) do not involve Higgs bosons and are completely determined by gauge interactions with $m_{\chi a}$ as the only relevant parameter. In figure 8 we show the cross sections as a function of DM mass with other parameters fixed to the values corresponding to BP5 which has the highest deviation from alignment limit and maximum value of λ_{abc} .

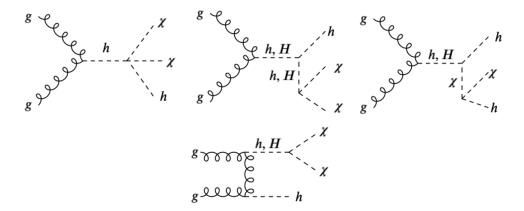


Figure 9. Feynman diagrams contributing to the mono-Higgs production via the process $pp \to \chi \chi h$.

	$\tan \beta$	$c_{\beta-\alpha}$	m_{12}	m_H	m_A	$m_{H\pm}$	$m_{\chi a}$	$m_{\chi\pm}$	λ_{η}	λ_{abc}
BP7	4.44	-0.36	20	88	224	255	847	842	8.23	-0.11
BP8	6.51	-0.20	102	211	386	399	733	728	7.15	-0.16

Table 3. Benchmark points as drawn originally from the numerical scan which correspond to the curves of figure 10. We took the square root of the absolute value of active sector mass parameter m_{12} so that a negative value corresponds to $-m_{12}^2$ in the scalar potential. All mass parameters are in GeV units.

7.3 Mono-Higgs

There is also the possibility of mono Higgs final states. Similar to the mono-jet production there are two possible final states, namely $h\chi\chi$ or $h\chi\chi_a$. Example diagrams for the former are displayed in figure 9. In this case the possibilities are more diverse having diagrams that scale with $g_{hhXX} = \lambda_{abc}$ as shown on the first diagram of the first row and also diagrams that scale with the trilinear Higgs couplings g_{hhh} , g_{hhH} and g_{hHH} as manifested in the second diagram of the first row. The Higgs trilinear couplings are given by

$$g_{hhh} = -\frac{1}{16vc_{\beta}^2 s_{\beta}^2} \left[-8m_{12}^2 c_{\beta-\alpha}^2 c_{\beta+\alpha} + 2m_h^2 \left(c_{\beta-3\alpha} + 3c_{\beta+\alpha} \right) s_{2\beta} \right], \tag{7.1}$$

$$g_{hhH} = \frac{c_{\beta-\alpha}}{v s_{\beta} c_{\beta}} \left[m_{12}^2 \left(-1 + 3 \frac{c_{\alpha} s_{\alpha}}{c_{\beta} s_{\beta}} \right) - \left(2 m_h^2 + m_H^2 \right) s_{2\alpha} \right], \tag{7.2}$$

$$g_{hHH} = \frac{8s_{\beta-\alpha}}{vs_{2\beta}} \left[-m_{12}^2 + s_{2\alpha} \left(m_h^2 + 2m_H^2 - 3\frac{m_{12}^2}{s_{2\beta}} \right) \right], \tag{7.3}$$

where we used the shorthand notation $c_{\alpha} \equiv \cos \alpha$ etc. We thus see from these expressions that m_{12}^2 and m_H determine the strength of the trilinear interactions for fixed α and β . From the parameter scan we chose two benchmarks where this values are maximal and given by $g_{hhh} = -0.92v$, $g_{hhH} = 0.50v$ and $g_{hHH} = 3.40v$ for BP7 and $g_{hhh} = -0.95v$, $g_{hhH} = 1.00v$ and $g_{hHH} = -4.54v$ for BP8. These benchmark points are presented in table 3.

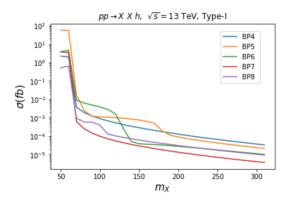


Figure 10. Cross sections as a function of m_{χ} for mono-Higgs production via the $\chi\chi h$ final state. The benchmark points are presented in tables 2 and 3.

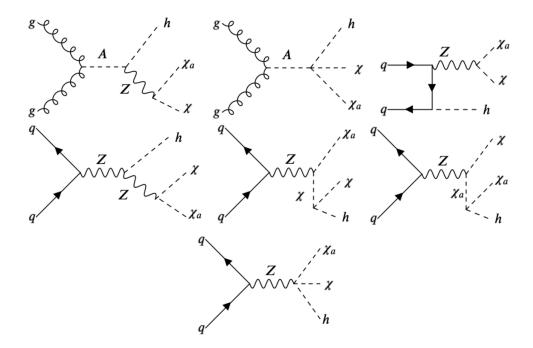


Figure 11. Feynman diagrams contributing to the mono-Higgs production via the process $pp \to \chi \chi_a h$.

The results for the production cross sections are presented in figure 10 where for comparison we show the cross sections for the benchmarks BP4, BP5 and BP6. It can be seen that BP5, which corresponds to $\cos(\beta - \alpha) = 0.5$ produces the biggest cross section indicating non-trivial constructive interference effects away from the alignment limit. The cross section is dominant for large values of $|\lambda_{abc}|$ and is enhanced in the low mass region up to about the Higgs threshold when it starts to decrease.

Finally, the Feynman diagrams for the process $pp \to h\chi\chi_a$ are shown in figure 11. The first two diagrams are mediated by the pseudoscalar and only contribute when $\cos(\beta - \alpha) \neq$ 0. The biggest cross sections correspond to small mass separation between m_{χ_a} and m_{χ} .

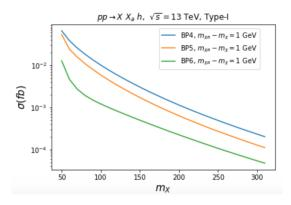


Figure 12. Cross sections for $\chi \chi_a h$ final state as a function of DM mass for benchmark points BP4, BP5 and BP6. The mass parameter m_{χ_a} was varied such that the mass difference between χ_a and χ was kept fixed as shown in the legends.

We present plots for the cross sections in figure 12. We can see that for $\cos(\beta - \alpha) \neq 0$ BP5 and BP6 yield cross sections reduced relative to the alignment limit corresponding to BP4.

7.4 Discussion

From the cross sections presented above we can conclude that the strongest effect comes from the mono-jet final state $j\chi\chi$ with cross sections of about $\mathcal{O}(1)$ pb for a DM mass in the range $50 \le m_{\chi} \le 70 \,\text{GeV}$.

To test these predictions against the LHC data we used the CheckMATE 2 [57–63] software package. We implemented a grid search for different benchmark points in the plane of λ_{abc} and m_{χ} in the range $1 \leq \lambda_{abc} \leq 5$ and $50 \leq m_{\chi} \leq 100\,\mathrm{GeV}$. For each point in the grid we generated partonic events using CalcHEP [64] with the same cuts and scales as specified at the beginning of this section.

Parton showering and hadronization using Pythia 8 [63] was performed within Check-MATE 2. The program then performs a fast detector simulation using DELPHES 3 [58]. We found all points in the grid to be allowed at 95% CL with the most sensitive analysis given in ref. [65] which corresponds to an ATLAS search for DM using 36.1 fb⁻¹ of data at 13 TeV center of mass energy.

This implies that, using mono-jet final states, current LHC data or at least the analyses currently implemented within CheckMATE 2 cannot rule out the I(1+2)HDM even for maximal values of λ_{abc} allowed by theoretical and experimental constraints. We checked that the LDM and HDM regions are trivially allowed as they lead to very small cross sections either due to very small λ_{abc} in LDM or very high mass in HDM. This effect can be better appreciated in figure 3 (left) where we show the region in the λ_{abc} , m_{χ} plane. On the right of that figure we show the zoomed LDM region where the points colored pink are excluded by the projected bounds from LZ collaboration.

Our results agree with those of the IDM, see ref. [55]. In that reference the authors obtained upper limits for current and projected luminosities by doing a shape analysis of the missing transverse momentum distribution. Only by combining the final states $j\chi\chi + j\chi\chi_a$ for small mass separation $m_{\chi_a} = m_{\chi} + 1 \,\text{GeV}$, they found that DM masses very close to

the Higgs threshold $m_h/2$ could be excluded with 30 fb⁻¹ of integrated luminosity. Further with 3000 fb⁻¹ all the region with $m_{\chi} < m_h/2$ could be excluded for maximal Higgs-DM coupling.

The I(1+2)HDM stands as a simple extension of the IDM with more parameters that can weaken the limits coming from mono-jet searches at the LHC.

8 Dark democracy lifted

In this section we explore the consequences of slightly relaxing the assumption of dark democracy of quartic couplings by taking $\lambda_{1313} \neq \lambda_{2323}$ and calling

$$\lambda_c \equiv \lambda_{2323},\tag{8.1}$$

$$\lambda_d \equiv \lambda_{1313} - \lambda_c, \tag{8.2}$$

with λ_a and λ_b as defined in (2.7). In this case, once again we can solve for the quartic couplings in favor of the scalar mass parameters and one obtains

$$\lambda_a = \frac{2(m_{\chi\pm}^2 - m_{\eta}^2)}{v^2},\tag{8.3}$$

$$\lambda_b = \frac{m_{\chi_a}^2 - 2m_{\chi^{\pm}}^2 + m_{\chi}^2}{v^2},\tag{8.4}$$

$$\lambda_c = \frac{m_\chi^2 - m_{\chi_a}^2}{v^2} - \lambda_d \cos^2 \beta, \tag{8.5}$$

with λ_a and λ_b given by the same expressions as before. For this scenario the active set of parameters is modified to include the extra quartic coupling λ_d

$$S_2' = \{ m_{\chi}, m_{\chi_a}, m_{\chi^{\pm}}, m_{\eta}^2, \lambda_{\eta}, \lambda_d \},$$
 (8.6)

in this case the pseudoscalar would have a non vanishing coupling to pairs of inert states as

$$g_{A\chi\chi_a} = \lambda_d v \cos\beta \sin\beta. \tag{8.7}$$

As a byproduct of this non-vanishing coupling, the process $pp \to j \chi \chi_a$ will also be mediated by a virtual pseudoscalar A that decays into $\chi \chi_a$ modifying the cross sections that we calculated for the Dark democracy case in the preceding section. The extra diagrams with a pseudoscalar mediator thus depend on m_A , $\tan \beta$ and the new quartic λ_d . We present the cross sections in figure 13 for $\lambda_d = 0.1$ and $\lambda_d = 1$ with $\tan \beta = 2$ and $m_A = 200 \,\text{GeV}$ fixed. We notice that there is a significant enhancement relative to the democratic case of about one order of magnitude if $\lambda_d = 1$. As noted in section 7.1, the current experimental limits on the process are approximately one or two orders of magnitude above the expected value in this model, so a large value of λ_d will bring them closer. Certainly, the HL-LHC will cover a substantial part of the region.

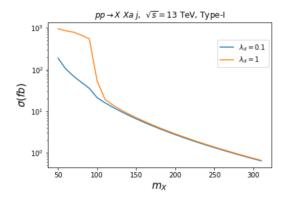


Figure 13. Cross sections for the process $pp \to j \chi \chi_a$ as a function of DM mass for $\tan \beta = 2$ and $m_A = 200 \,\text{GeV}$. The mass parameter m_{χ_a} was varied such that the mass difference was fixed to $m_{\chi_a} - m_{\chi} = 1 \,\text{GeV}$.

	$\tan \beta$	$c_{\beta-\alpha}$	m_{12}	m_H	m_A	$m_{H\pm}$	m_{η}	m_{χ}	$m_{\chi a}$	$m_{\chi\pm}$	λ_{η}
BP9	3.35	0.51	512	693	603	488	366	372	379	375	5.62

Table 4. Benchmark point as drawn originally from the numerical scan which correspond to the curve of figure 14. All mass parameters are in GeV.

9 Heavy Higgs decays

Constraints on the parameter space of 2HDMs with softly broken Z_2 symmetry due to experimental heavy Higgs searches at the LHC have been studied before, see e.g. ref. [24]. Here, we present predictions for production cross sections times branching fractions using a benchmark value of the parameters and we will compare with experimental searches to indicate if the model can be probed or not.

We focus on the decay mode $H \to hh$ for concreteness. The production cross section depends on the heavy Higgs couplings to quarks and on the trilinear coupling g_{hhH} given in eq. (7.2). From the parameter scan we chose a benchmark value where the decay width has its maximum value. This benchmark is presented in table 4 below.

The magnitude of the observed experimental upper bounds depends on the decay mode of the final state Higgs bosons of the respective search analysis. In figure 11 of ref. [67] upper bounds for the production cross section times branching fraction are presented corresponding to different final states of each SM Higgs boson. One can see that the strongest constraints are given by searches focused on the *bbbb* final state. As no signal excess was observed in the experiment we plot the 95 % confidence level upper limit (observed) on the cross section in figure 14 together with the cross section for benchmark BP9. We notice that heavy Higgs searches on this decay mode can not test the cross section.

One clear distinction of the I(1+2)HDM is the possibility of heavy Higgs decays into inert scalars, a possibility that exists in neither the usual 2HDM nor the usual IDM. This is an invisible decay that would have the effect of suppressing the branching ratio to other states. Note that many effects of heavy Higgs bosons are included in the previous section,

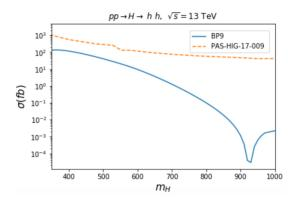


Figure 14. Production cross section times branching ratios for the process $pp \to H \to hh(bbbb)$ as a function of m_H for the benchmark BP9 given in table 4. We also show the 95% CL observed upper limit from ref. [66].

including the effects of invisible decays in mono-jet, mono-Z and mono-Higgs searches. We now focus on the suppression of the branching ratios of heavy scalars.

Since the invisible decay of the H depends on the $H\chi\chi$ vertex, which is $\lambda_{abc}v\cos(\beta-\alpha)$, and since the HZZ vertex also depends on $\cos(\beta-\alpha)$, the ratio of the two decays will be independent of the mixing angles. For typical values of λ_{abc} given in table 2, the ratio of the decays to ZZ vs. into $\chi\chi$ varies from roughly 0.5 to 1, ignoring phase space. This will suppress the effective branching ratio to vector bosons by roughly a factor of two at most. Given that we appear to be near the alignment limit, at which both decays will vanish, the decay into $\tau^+\tau^-$ may become critical (the decays into $\bar{b}b$ and $\bar{c}c$ are much more difficult to see due to backgrounds). The ratio of $H\to \chi\chi$ to $H\to \tau\tau$ is (neglecting phase space)

$$\frac{\Gamma(H \to \chi \chi)}{\Gamma(H \to \tau \tau)} = \frac{\lambda_{abc}^2 v^4}{4m_H^2 m_\tau^2} \frac{\cos^2(\beta - \alpha) \sin^2 \beta}{\sin^2 \alpha}$$
(9.1)

For typical values of λ_{abc} in table 2, and for an H mass of 200 GeV, this is approximately $3\cos^2(\beta-\alpha)\sin^2\beta/\sin^2\alpha$. This could be reduced by phase space, of course. In the alignment limit, this vanishes, but if one is at the larger values of $\cos(\beta-\alpha)$ allowed in type I models, it can be substantial. Note that one could make the ratio dominate in the limit of α very small, but that is a region of parameter-space in which the $H \to \tau\tau$ decay is unmeasurable. Nonetheless, this invisible decay could suppress a promising signature of the H.

For the pseudoscalar, A, the $A \to \tau\tau$ signature is more promising, even for larger masses, since the decay into W's and Z's is absent. However, as noted in the last section, the decay $A \to \chi \chi_a$ vanishes in the "dark democracy" limit, thus invisible decays would be absent. If one does not adopt dark democracy, then there will be a signal. Defining λ_d as in the last section, the ratio of invisible to tau decays is

$$\frac{\Gamma(A \to \chi \chi_a)}{\Gamma(A \to \tau \tau)} = \frac{\lambda_d^2 \sin^4 \beta}{2(m_\tau/\nu)^2}$$
(9.2)

times the usual phase space factors. Unless one is very close to the dark democracy limit, this expression will be quite large, and if kinematically allowed, the invisible decay of the A will dominate, swamping the visible decay.

If the χ is the dark matter particle, then χ_a will be heavier, and the decay is only kinematically allowed for m_A greater than about 145 GeV. Above a mass of 210 GeV, the decay into h + Z can be important (away from the alignment limit), and thus the range of masses in which the invisible decay is dominant may be small. Nonetheless, a study of invisible decays in this case could be interesting.

10 Conclusions

In this paper we have investigated the constraints on the parameter space of the I(1+2)HDM. A random scan of the free parameters was performed taking into account positivity of the potential and unitarity of the quartic couplings as theoretical constraints. Experimental constraints such as B physics, EWPO, LEP bounds on gauge bosons decays, LHC data on the SM Higgs boson, heavy Higgs searches, upper limit of the DM relic density and current direct detection constraints on DM-nucleon scattering have been imposed.

Two regions that satisfy also the lower limit on the relic density and thus are non under-abundant have been identified. There is a low mass region we called LDM with $m_{\chi} \in [57, 73] \,\text{GeV}$ and a high mass region HDM with $m_{\chi} \in [500, 1000] \,\text{GeV}$. This result is consistent with previous studies of this model [4]. For a given value of m_{χ} , the Higgs coupling to DM is controlled by the inert sector mass squared parameter as shown in equation (4.13).

The projected sensitivity of the LZ experiment has the potential to exclude a significant amount of parameter space leaving a maximum separation of $|m_{\eta} - m_{\chi}| \leq 0.1 \,\text{GeV}$ in LDM and $|m_{\eta} - m_{\chi}| \leq 0.25 \,\text{GeV}$ in HDM. For the LDM there is a tiny window that would survive with $70 \leq m_{\chi} \leq 73 \,\text{GeV}$ and quartic coupling values of about $\lambda_{abc} \sim \mathcal{O}(10^{-4})$. Of course, in any parameter scan, one can miss "funnel" regions where different processes cancel; we have not considered the possibility of this fine-tuning.

The maximum deviation from the alignment limit in LDM and HDM regions was found to be in agreement with the overall shape of the parameter space of mixing angles of type-I and type-II models [26]. This demonstrates that relic density constraints are only dependent on the quartic λ_{345} as is evident from figure 2.

Predictions of the model for mono-jet, mono Z and mono Higgs final states have been studied. For well motivated benchmarks it has been shown that the most competitive signal is given by $pp \to j\chi\chi$ with cross sections of about $\mathcal{O}(1)$ pb for DM mass in the range $50 < m_{\chi} < 70 \,\text{GeV}$ and a Higgs DM interaction of about $\lambda_{abc} \approx 0.2$. The model has been tested using CheckMATE 2 and we found that it is allowed at 95% CL by the LHC analyses implemented in this package.

We then considered the "dark democracy" assumption common in IDM studies. This assumption is often made to simplify the parameter-space. However in this model (unlike either the IDM or 2HDM models), the process $A \to \chi \chi_a$ can occur once the dark democracy

assumption is lifted. This decay would be a convincing signature of the model, and can lead to a significant enhancement of the mono-jet cross section.

We have shown that searches for DM at the LHC in final states with a jet offer a difficult way to test this model however future direct detection experiments will be able to challenge this scenario as a model that can account for all the DM in the universe. As is the case in the IDM, the current LHC bounds on mono-particle processes are not sufficient to test the model, but the HL-LHC will, after 3000 fb⁻¹, be able to probe a substantial part of the parameter space.

Acknowledgments

After the completion of this work we became aware that the I(1+2)HDM was being studied in the context of the minimal extended seesaw framework in ref. [68]. We thank Najimuddin Khan for pointing us to this reference. MM thanks Alexander Belyaev and Igor Ivanov for helpful correspondence. The authors would also like to thank Eloy Romero Alcalde for helping with the installation of CheckMATE 2. This work was supported by the National Science Foundation under Grant PHY-1819575.

2HDM parameters \mathbf{A}

The minimization conditions on the potential V_{12} allows us to solve for the quadratic mass terms as

$$m_{11}^2 = v^2(\lambda_1 \cos^2 \beta + \lambda_{345} \sin^2 \beta) - m_{12}^2 \tan \beta,$$
 (A.1)

$$m_{22}^2 = -m_{12}^2 \cot \beta + v^2 (\lambda_{345} \cos^2 \beta + \lambda_2 \sin^2 \beta),$$
 (A.2)

where we define

$$\lambda_{345} \equiv \lambda_3 + \lambda_4 + \lambda_5. \tag{A.3}$$

The mass squared matrix for the CP-odd and charged Higgs bosons are given by

$$M_{\text{Odd}}^2 = \begin{pmatrix} 1/2(m_{12}^2 - v^2\lambda_5\sin 2\beta)\tan\beta & -m_{12}^2/2 + v^2\lambda_5\cos\beta\sin\beta \\ -m_{12}^2/2 + v^2\lambda_5\cos\beta\sin\beta & 1/2\cot\beta(m_{12}^2 - v^2\lambda_5\sin 2\beta) \end{pmatrix},\tag{A.4}$$

$$M_{\text{Odd}}^{2} = \begin{pmatrix} 1/2(m_{12}^{2} - v^{2}\lambda_{5}\sin 2\beta)\tan\beta & -m_{12}^{2}/2 + v^{2}\lambda_{5}\cos\beta\sin\beta \\ -m_{12}^{2}/2 + v^{2}\lambda_{5}\cos\beta\sin\beta & 1/2\cot\beta(m_{12}^{2} - v^{2}\lambda_{5}\sin 2\beta) \end{pmatrix}, \tag{A.4}$$

$$M_{\text{Charged}}^{2} = \begin{pmatrix} -v^{2}(\lambda_{4} + \lambda_{5})\sin^{2}\beta + m_{12}^{2}\tan\beta & -m_{12}^{2} + v^{2}(\lambda_{4} + \lambda_{5})\cos\beta\sin\beta \\ -m_{12}^{2} + v^{2}(\lambda_{4} + \lambda_{5})\cos\beta\sin\beta & -v^{2}(\lambda_{4} + \lambda_{5})\cos^{2}\beta + m_{12}^{2}\cot\beta \end{pmatrix}, \tag{A.5}$$

respectively. Diagonalization of this matrices, by eq. (2.8), yield a zero eigenvalue corresponding to the Goldstone bosons that gets eaten to become the Z and W bosons longitudinal polarizations. We choose to solve for the quartic couplings in favor of the pseudoscalar and charged scalar masses squared m_A^2 , $m_{H^{\pm}}^2$ as

$$\lambda_5 = \frac{-m_A^2 + m_{12}^2 \csc 2\beta}{v^2},\tag{A.6}$$

$$\lambda_4 = \frac{m_A^2 - 2m_{H^{\pm}}^2 + m_{12}^2 \csc 2\beta}{v^2}.$$
 (A.7)

The CP-even mass squared matrix is given by

$$M_{\text{Even}}^2 = \begin{pmatrix} v^2 \lambda_1 \cos^2 \beta + m_{12}^2 \tan \beta / 2 & -m_{12}^2 / 2 + v^2 \lambda_{345} \cos \beta \sin \beta \\ -m_{12}^2 / 2 + v^2 \lambda_{345} \cos \beta \sin \beta & m_{12}^2 \cot \beta / 2 + v^2 \lambda_2 \sin^2 \beta \end{pmatrix}, \tag{A.8}$$

where the angle that diagonalizes this matrix is given by the formula

$$\tan 2\alpha = \frac{2M_{\text{Even},12}^2}{M_{\text{Even},11}^2 - M_{\text{Even},22}^2}.$$
 (A.9)

We use the condition

$$R(-\alpha)M_{\text{Even}}^2 R(\alpha) = \begin{pmatrix} m_H^2 & 0\\ 0 & m_h^2 \end{pmatrix}, \tag{A.10}$$

where $R(\alpha)$ is the rotation matrix of equation (2.9) to solve to solve for λ_1 and λ_2 and the off diagonal element to solve for λ_{345} . They are given by

$$\lambda_1 = \frac{m_H^2 \cos^2 \alpha + m_h^2 \sin^2 \alpha - 1/2 \ m_{12}^2 \tan \beta}{v^2 \cos^2 \beta},\tag{A.11}$$

$$\lambda_2 = \frac{m_H^2 \sin^2 \alpha + m_h^2 \cos^2 \alpha - 1/2 \ m_{12}^2 \cot \beta}{v^2 \sin^2 \beta},\tag{A.12}$$

$$\lambda_{345} = \frac{m_{12}^2 - (m_h^2 - m_H^2)\sin 2\alpha}{2v^2\cos\beta\sin\beta}.$$
(A.13)

B EWPO formulas

$$\Delta S_{A} = \frac{1}{4\pi} \left\{ s_{\beta-\alpha}^{2} F'(m_{Z}^{2}; m_{H}, m_{A}) - F'(m_{Z}^{2}; m_{H^{\pm}}, m_{H^{\pm}}) + c_{\beta-\alpha}^{2} \left[F'(m_{Z}^{2}; m_{h}, m_{A}) + F'(m_{Z}^{2}; m_{H}, m_{Z}) - F'(m_{Z}^{2}; m_{h}, m_{Z}) \right] + 4m_{Z}^{2} c_{\beta-\alpha}^{2} \left[G'(m_{Z}^{2}; m_{H}, m_{Z}) - G'(m_{Z}^{2}; m_{h}, m_{Z}) \right] \right\},$$
(B.1)

$$\Delta T_{\rm A} = \frac{1}{16\pi^2 \alpha_{\rm em} v^2} \left\{ F(0; m_{H^{\pm}}, m_A) + s_{\beta-\alpha}^2 [F(0; m_{H^{\pm}}, m_H) - F(0; m_A, m_H)] + c_{\beta-\alpha}^2 \left[F(0; m_{H^{\pm}}, m_h) + F(0; m_H, m_W) + F(0; m_h, m_Z) - F(0; m_h, m_W) - F(0; m_A, m_h) - F(0; m_H, m_Z) + 4G(0; m_H, m_W) + 4G(0; m_h, m_Z) - 4G(0; m_h, m_W) - 4G(0; m_H, m_Z) \right] \right\},$$
(B.2)

$$\Delta U_{A} = \frac{1}{4\pi} \left\{ F'(m_{W}^{2}; m_{H^{\pm}}, m_{A}) - F'(m_{Z}^{2}; m_{H^{\pm}}, m_{H^{\pm}}) + s_{\beta-\alpha}^{2} [F'(m_{W}^{2}; m_{H^{\pm}}, m_{H}) - F'(m_{Z}^{2}; m_{A}, m_{H})] + c_{\beta-\alpha}^{2} \left[F'(m_{W}^{2}; m_{H^{\pm}}, m_{h}) + F'(m_{W}^{2}; m_{W}, m_{H}) - F'(m_{W}^{2}; m_{W}, m_{h}) \right] - c_{\beta-\alpha}^{2} \left[F'(m_{Z}^{2}; m_{A}, m_{h}) + F'(m_{Z}^{2}; m_{Z}, m_{H}) - F'(m_{Z}^{2}; m_{Z}, m_{h}) \right] + 4m_{W}^{2} c_{\beta-\alpha}^{2} \left[G'(m_{W}^{2}; m_{H}, m_{W}) - G'(m_{W}^{2}; m_{h}, m_{W}) \right] - 4m_{Z}^{2} c_{\beta-\alpha}^{2} \left[G'(m_{Z}^{2}; m_{H}, m_{Z}) - G'(m_{Z}^{2}; m_{h}, m_{Z}) \right] \right\},$$
(B.3)

$$\Delta S_{\rm I} = \frac{1}{4\pi} \Big[F'(m_Z^2; m_{\eta_H}, m_{\eta_A}) - F'(m_Z^2; m_{\eta^{\pm}}, m_{\eta^{\pm}}) \Big], \tag{B.4}$$

$$\Delta T_{\rm I} = \frac{1}{16\pi^2 \alpha_{\rm em} v^2} \Big[F(0; m_{\eta^{\pm}}, m_{\eta_A}) + F(0; m_{\eta^{\pm}}, m_{\eta_H}) - F(0; m_{\eta_A}, m_{\eta_H}) \Big], \tag{B.5}$$

$$\Delta U_{\rm I} = \frac{1}{4\pi} \Big[F'(m_W^2; m_{\eta^{\pm}}, m_{\eta_H}) + F'(m_W^2; m_{\eta^{\pm}}, m_{\eta_A}) - F'(m_Z^2; m_{\eta^{\pm}}, m_{\eta^{\pm}}) - F'(m_Z^2; m_{\eta_H}, m_{\eta_A}) \Big],$$
(B.6)

where $F'(m_V^2; m_1, m_2) = [F(m_V^2; m_1, m_2) - F(0; m_1, m_2)]/m_V^2$ and $G'(m_V^2; m_1, m_2) = [G(m_V^2; m_1, m_2) - G(0; m_1, m_2)]/m_V^2$. The loop functions are given by

$$F(p^2; m_1, m_2) = \int_0^1 dx \Big[(2x - 1)(m_1^2 - m_2^2) + (2x - 1)^2 p^2 \Big] \ln \Delta_B,$$
 (B.7)

$$F(0; m_1, m_2) = \frac{1}{2}(m_1^2 + m_2^2) + \frac{2m_1^2 m_2^2}{m_1^2 - m_2^2} \ln \frac{m_2}{m_1},$$
(B.8)

$$G(p^2; m_1, m_2) = \int_0^1 dx \ln \Delta_B,$$
 (B.9)

$$G(0; m_1, m_2) = \ln(m_1 m_2) - \frac{m_1^2 + m_2^2}{m_1^2 - m_2^2} \ln \frac{m_2}{m_1} - 1,$$
(B.10)

$$\Delta_B = xm_1^2 + (1-x)m_2^2 - x(1-x)p^2.$$
(B.11)

Open Access. This article is distributed under the terms of the Creative Commons Attribution License (CC-BY 4.0), which permits any use, distribution and reproduction in any medium, provided the original author(s) and source are credited.

References

- A. Belyaev, G. Cacciapaglia, I.P. Ivanov, F. Rojas-Abatte and M. Thomas, Anatomy of the Inert Two Higgs Doublet Model in the light of the LHC and non-LHC Dark Matter Searches, Phys. Rev. D 97 (2018) 035011 [arXiv:1612.00511] [INSPIRE].
- [2] B. Grzadkowski, O.M. Ogreid and P. Osland, Natural Multi-Higgs Model with Dark Matter and CP-violation, Phys. Rev. **D** 80 (2009) 055013 [arXiv:0904.2173] [INSPIRE].

- [3] J.F. Gunion and H.E. Haber, Conditions for CP-violation in the general two-Higgs-doublet model, Phys. Rev. D 72 (2005) 095002 [hep-ph/0506227] [INSPIRE].
- [4] B. Grzadkowski, O.M. Ogreid, P. Osland, A. Pukhov and M. Purmohammadi, *Exploring the CP-Violating Inert-Doublet Model*, *JHEP* **06** (2011) 003 [arXiv:1012.4680] [INSPIRE].
- [5] P. Osland, A. Pukhov, G.M. Pruna and M. Purmohammadi, *Phenomenology of charged scalars in the CP-Violating Inert-Doublet Model*, *JHEP* **04** (2013) 040 [arXiv:1302.3713] [INSPIRE].
- [6] A. Drozd, B. Grzadkowski, J.F. Gunion and Y. Jiang, Extending two-Higgs-doublet models by a singlet scalar field — the Case for Dark Matter, JHEP 11 (2014) 105 [arXiv:1408.2106] [INSPIRE].
- [7] S. Moretti and K. Yagyu, Constraints on Parameter Space from Perturbative Unitarity in Models with Three Scalar Doublets, Phys. Rev. D 91 (2015) 055022 [arXiv:1501.06544]
 [INSPIRE].
- [8] S. Moretti, D. Rojas and K. Yagyu, Enhancement of the H[±]W[∓]Z vertex in the three scalar doublet model, JHEP 08 (2015) 116 [arXiv:1504.06432] [INSPIRE].
- [9] V. Keus, S.F. King, S. Moretti and D. Sokolowska, *Dark Matter with Two Inert Doublets plus One Higgs Doublet*, *JHEP* 11 (2014) 016 [arXiv:1407.7859] [INSPIRE].
- [10] V. Keus, S.F. King, S. Moretti and D. Sokolowska, *Observable Heavy Higgs Dark Matter*, *JHEP* 11 (2015) 003 [arXiv:1507.08433] [INSPIRE].
- [11] A. Cordero et al., Dark Matter Signals at the LHC from a 3HDM, JHEP 05 (2018) 030 [arXiv:1712.09598] [INSPIRE].
- [12] V. Keus, S.F. King and S. Moretti, *Phenomenology of the inert* (2+1) and (4+2) Higgs doublet models, *Phys. Rev.* **D 90** (2014) 075015 [arXiv:1408.0796] [INSPIRE].
- [13] A. Ahriche, G. Faisel, S.-Y. Ho, S. Nasri and J. Tandean, Effects of two inert scalar doublets on Higgs boson interactions and the electroweak phase transition, Phys. Rev. **D** 92 (2015) 035020 [arXiv:1501.06605] [INSPIRE].
- [14] A. Cordero-Cid et al., CP violating scalar Dark Matter, JHEP 12 (2016) 014 [arXiv:1608.01673] [INSPIRE].
- [15] A. Aranda, D. Hernández-Otero, J. Hernández-Sanchez, S. Moretti, D. Rojas-Ciofalo and T. Shindou, The Z_3 symmetric I(2+1)HDM, arXiv:1907.12470 [INSPIRE].
- [16] A. Alloul, N.D. Christensen, C. Degrande, C. Duhr and B. Fuks, FeynRules 2.0 A complete toolbox for tree-level phenomenology, Comput. Phys. Commun. 185 (2014) 2250 [arXiv:1310.1921] [INSPIRE].
- [17] G. Bélanger, F. Boudjema, A. Pukhov and A. Semenov, MicrOMEGAs₃: A program for calculating dark matter observables, Comput. Phys. Commun. 185 (2014) 960 [arXiv:1305.0237] [INSPIRE].
- [18] G. Bélanger, F. Boudjema, A. Pukhov and A. Semenov, *MicrOMEGAs: A Tool for dark matter studies*, *Nuovo Cim.* C 033N2 (2010) 111 [arXiv:1005.4133] [INSPIRE].
- [19] G. Bélanger, F. Boudjema, A. Pukhov and A. Semenov, Dark matter direct detection rate in a generic model with MicrOMEGAs 2.2, Comput. Phys. Commun. 180 (2009) 747 [arXiv:0803.2360] [INSPIRE].

- [20] G. Bélanger, F. Boudjema, A. Pukhov and A. Semenov, MicrOMEGAs 2.0: A Program to calculate the relic density of dark matter in a generic model, Comput. Phys. Commun. 176 (2007) 367 [hep-ph/0607059] [INSPIRE].
- [21] G.C. Branco, P.M. Ferreira, L. Lavoura, M.N. Rebelo, M. Sher and J.P. Silva, *Theory and phenomenology of two-Higgs-doublet models*, *Phys. Rept.* **516** (2012) 1 [arXiv:1106.0034] [INSPIRE].
- [22] F.S. Faro and I.P. Ivanov, Boundedness from below in the U(1) × U(1) three-Higgs-doublet model, Phys. Rev. D 100 (2019) 035038 [arXiv:1907.01963] [INSPIRE].
- [23] N. Chen, C. Du, Y. Wu and X.-J. Xu, Further study of the global minimum constraint on the two-Higgs-doublet models: LHC searches for heavy Higgs bosons, Phys. Rev. **D** 99 (2019) 035011 [arXiv:1810.04689] [INSPIRE].
- [24] D. Chowdhury and O. Eberhardt, *Update of Global Two-Higgs-Doublet Model Fits*, *JHEP* **05** (2018) 161 [arXiv:1711.02095] [INSPIRE].
- [25] A. Arbey, F. Mahmoudi, O. Stal and T. Stefaniak, Status of the Charged Higgs Boson in Two Higgs Doublet Models, Eur. Phys. J. C 78 (2018) 182 [arXiv:1706.07414] [INSPIRE].
- [26] J. Haller, A. Hoecker, R. Kogler, K. Mönig, T. Peiffer and J. Stelzer, *Update of the global electroweak fit and constraints on two-Higgs-doublet models*, *Eur. Phys. J.* C **78** (2018) 675 [arXiv:1803.01853] [INSPIRE].
- [27] R. Barbieri, L.J. Hall and V.S. Rychkov, Improved naturalness with a heavy Higgs: An Alternative road to LHC physics, Phys. Rev. D 74 (2006) 015007 [hep-ph/0603188] [INSPIRE].
- [28] S. Bertolini, Quantum Effects in a Two Higgs Doublet Model of the Electroweak Interactions, Nucl. Phys. B 272 (1986) 77 [INSPIRE].
- [29] GFITTER GROUP collaboration, The global electroweak fit at NNLO and prospects for the LHC and ILC, Eur. Phys. J. C 74 (2014) 3046 [arXiv:1407.3792] [INSPIRE].
- [30] ALEPH, DELPHI, L3, OPAL and LEP ELECTROWEAK collaborations, *Electroweak Measurements in Electron-Positron Collisions at W-Boson-Pair Energies at LEP*, *Phys. Rept.* **532** (2013) 119 [arXiv:1302.3415] [INSPIRE].
- [31] TEVATRON ELECTROWEAK WORKING GROUP collaboration, Combination of CDF and D0 Results on the Width of the W boson, arXiv:1003.2826 [INSPIRE].
- [32] G. Altarelli, R. Kleiss and C. Verzegnassi eds., Workshop on Z Physics at LEP1: General Meetings. Vol. 1: Standard Physics, Geneva Switzerland (1989) [CERN-89-08-V-1].
- [33] E. Lundstrom, M. Gustafsson and J. Edsjo, *The Inert Doublet Model and LEP II Limits*, *Phys. Rev.* **D 79** (2009) 035013 [arXiv:0810.3924] [INSPIRE].
- [34] ALEPH, DELPHI, L3, OPAL and LEP collaborations, Search for Charged Higgs bosons: Combined Results Using LEP Data, Eur. Phys. J. C 73 (2013) 2463 [arXiv:1301.6065] [INSPIRE].
- [35] A. Pierce and J. Thaler, Natural Dark Matter from an Unnatural Higgs Boson and New Colored Particles at the TeV Scale, JHEP 08 (2007) 026 [hep-ph/0703056] [INSPIRE].
- [36] S. Dawson et al., Working Group Report: Higgs Boson, in Proceedings of 2013 Community Summer Study on the Future of U.S. Particle Physics: Snowmass on the Mississippi (CSS2013), Minneapolis U.S.A. (2013) [arXiv:1310.8361] [INSPIRE].

- [37] CMS collaboration, Search for invisible decays of a Higgs boson produced through vector boson fusion in proton-proton collisions at $\sqrt{s} = 13$ TeV, Phys. Lett. B 793 (2019) 520 [arXiv:1809.05937] [INSPIRE].
- [38] J. Bernon and B. Dumont, Lilith: a tool for constraining new physics from Higgs measurements, Eur. Phys. J. C 75 (2015) 440 [arXiv:1502.04138] [INSPIRE].
- [39] P. Bechtle, O. Brein, S. Heinemeyer, G. Weiglein and K.E. Williams, *HiggsBounds 2.0.0:*Confronting Neutral and Charged Higgs Sector Predictions with Exclusion Bounds from LEP and the Tevatron, Comput. Phys. Commun. 182 (2011) 2605 [arXiv:1102.1898] [INSPIRE].
- [40] Planck collaboration, *Planck 2018 results. VI. Cosmological parameters*, arXiv:1807.06209 [INSPIRE].
- [41] LUX collaboration, Results from a search for dark matter in the complete LUX exposure, Phys. Rev. Lett. 118 (2017) 021303 [arXiv:1608.07648] [INSPIRE].
- [42] PANDAX-II collaboration, Dark Matter Results From 54-Ton-Day Exposure of PandaX-II Experiment, Phys. Rev. Lett. 119 (2017) 181302 [arXiv:1708.06917] [INSPIRE].
- [43] XENON collaboration, Dark Matter Search Results from a One Ton-Year Exposure of XENON1T, Phys. Rev. Lett. 121 (2018) 111302 [arXiv:1805.12562] [INSPIRE].
- [44] J. Hisano, R. Nagai and N. Nagata, Effective Theories for Dark Matter Nucleon Scattering, JHEP 05 (2015) 037 [arXiv:1502.02244] [INSPIRE].
- [45] B. Eiteneuer, A. Goudelis and J. Heisig, The inert doublet model in the light of Fermi-LAT gamma-ray data: a global fit analysis, Eur. Phys. J. C 77 (2017) 624 [arXiv:1705.01458] [INSPIRE].
- [46] A. Arhrib, Y.-L.S. Tsai, Q. Yuan and T.-C. Yuan, An Updated Analysis of Inert Higgs Doublet Model in light of the Recent Results from LUX, PLANCK, AMS-02 and LHC, JCAP 06 (2014) 030 [arXiv:1310.0358] [INSPIRE].
- [47] Digitized XENON1T results at PhenoData project, https://hepmdb.soton.ac.uk/phenodata/view.php?id=595e239abb817586383e929d.
- [48] LZ collaboration, LUX-ZEPLIN (LZ) Conceptual Design Report, arXiv:1509.02910 [INSPIRE].
- [49] J. Kalinowski, W. Kotlarski, T. Robens, D. Sokolowska and A.F. Zarnecki, *Benchmarking the Inert Doublet Model for* e^+e^- *colliders, JHEP* **12** (2018) 081 [arXiv:1809.07712] [INSPIRE].
- [50] J. Kalinowski, W. Kotlarski, T. Robens, D. Sokolowska and A.F. Zarnecki, Exploring Inert Scalars at CLIC, JHEP 07 (2019) 053 [arXiv:1811.06952] [INSPIRE].
- [51] D. Sokolowska et al., Inert Doublet Model signatures at future e⁺e⁻ colliders, in 2019 European Physical Society Conference on High Energy Physics (EPS-HEP2019), Ghent Belgium (2019) [arXiv:1911.06254] [INSPIRE].
- [52] NNPDF collaboration, Parton distributions with QED corrections, Nucl. Phys. B 877 (2013) 290 [arXiv:1308.0598] [INSPIRE].
- [53] R.D. Ball et al., Parton distributions with LHC data, Nucl. Phys. B 867 (2013) 244 [arXiv:1207.1303] [INSPIRE].
- [54] D. Dercks and T. Robens, Constraining the Inert Doublet Model using Vector Boson Fusion, Eur. Phys. J. C 79 (2019) 924 [arXiv:1812.07913] [INSPIRE].

- [55] A. Belyaev et al., Advancing LHC probes of dark matter from the inert two-Higgs-doublet model with the monojet signal, Phys. Rev. D 99 (2019) 015011 [arXiv:1809.00933] [INSPIRE].
- [56] N. Craig, H.K. Lou, M. McCullough and A. Thalapillil, The Higgs Portal Above Threshold, JHEP 02 (2016) 127 [arXiv:1412.0258] [INSPIRE].
- [57] D. Dercks, N. Desai, J.S. Kim, K. Rolbiecki, J. Tattersall and T. Weber, *CheckMATE 2:*From the model to the limit, Comput. Phys. Commun. **221** (2017) 383 [arXiv:1611.09856]
 [INSPIRE].
- [58] DELPHES 3 collaboration, DELPHES 3, A modular framework for fast simulation of a generic collider experiment, JHEP 02 (2014) 057 [arXiv:1307.6346] [INSPIRE].
- [59] M. Cacciari, G.P. Salam and G. Soyez, FastJet User Manual, Eur. Phys. J. C 72 (2012) 1896 [arXiv:1111.6097] [INSPIRE].
- [60] M. Cacciari and G.P. Salam, Dispelling the N^3 myth for the k_t jet-finder, Phys. Lett. **B 641** (2006) 57 [hep-ph/0512210] [INSPIRE].
- [61] M. Cacciari, G.P. Salam and G. Soyez, The anti- k_t jet clustering algorithm, JHEP **04** (2008) 063 [arXiv:0802.1189] [INSPIRE].
- [62] A.L. Read, Presentation of search results: The CL(s) technique, J. Phys. G 28 (2002) 2693 [INSPIRE].
- [63] T. Sjöstrand et al., An Introduction to PYTHIA 8.2, Comput. Phys. Commun. 191 (2015) 159 [arXiv:1410.3012] [INSPIRE].
- [64] A. Belyaev, N.D. Christensen and A. Pukhov, CalcHEP 3.4 for collider physics within and beyond the Standard Model, Comput. Phys. Commun. 184 (2013) 1729 [arXiv:1207.6082] [INSPIRE].
- [65] ATLAS collaboration, Search for dark matter and other new phenomena in events with an energetic jet and large missing transverse momentum using the ATLAS detector, JHEP 01 (2018) 126 [arXiv:1711.03301] [INSPIRE].
- [66] CMS collaboration, Measurements of properties of the Higgs boson in the diphoton decay channel with the full 2016 data set, CMS-PAS-HIG-16-040 (2017).
- [67] CMS collaboration, Search for resonant pair production of Higgs bosons decaying to bottom quark-antiquark pairs in proton-proton collisions at 13 TeV, CMS-PAS-HIG-17-009 (2017).
- [68] P. Das, M.K. Das and N. Khan, Phenomenological study of neutrino mass, dark matter and baryogenesis within the framework of minimal extended seesaw, JHEP 03 (2020) 018 [arXiv:1911.07243] [INSPIRE].